







# Gold



USA





CUB





Silver



CAN






### RANKING

- 1. United States of America
- 2. Cuba
- 3. Canada
- 4. Guatemala
- 5. Barbados
- 6. Saint Vincent
- 7. Trinidad & Tobago









### INDIVIDUAL AWARDS


<u>Awards</u>	<u>Player</u>	<u>No</u>	C <u>ountry</u>
BEST SPIKER	Ewert Jordan (OH)	19	
BEST SPIKER	Gutiérrez Miguel	10	>
BEST BLOCKER	Thomas Marcus	5	**
BEST BLOCKER	Alonso Roamy	16	*
BEST RECIEVER	Pereira Jordan	7	*
BEST SERVER	Gutiérrez Miguel	10	*
BEST DIGGER	Pereira Jordan	7	*
BEST SETTER	Tuaniga Joshua	10	
BEST LIBERO	Pereira Jordan	7	*
BEST SCORER	Flores Erik	5	8
BEST OPPOSITE	Flores Erik	5	8





### INDIVIDUAL AWARDS







#### Calendario y Formato de Competencia / Competition Format and Match Schedule

			GROUP-A											
No.	Date	Time		Teams		Set	1	2	3	Result p	erset( 5	points) POINTS	TOTAL	TIME
1	5-Jul	16:00	UNITED STATES	vs	BARBADOS	3-0	25-15	25-15	25-16		Ŭ	- on to	TOTAL	
4	6-Jul	16:00	BARBADOS	vs	ST. VINCENT	3-0	25-23	25-19	25-17					
7	7-Jul	16:00	ST. VINCENT	vs	UNITED STATES	0-3	11-25	12-25	10-25					
			GROUP-B											
No.	Date	Time		Teams		Set	1	2	3	Result p	erset( 5	points) POINTS	TOTAL	TIME
2	5-Jul	18:00	TRINIDAD & TOBAGO	vs	CUBA	0-3	15-25	6-25	16-25	-	5	POINTS	TOTAL	TIME
3	5-Jul	20:00	CANADA	vs	GUATEMALA	3-0	25-12	25-18	25-15					
5	6-Jul	18:00	CUBA	vs	GUATEMALA	3-0	25-17	25-17	25-10					
6	6-Jul	20:00	CANADA	vs	TRINIDAD & TOBAGO	3-0	25-19	25-9	25-18					
8	7-Jul	18:00	GUATEMALA	vs	TRINIDAD & TOBAGO	3-0	25-21	25-12	25-17					
9	7-Jul	20:00	CANADA	vs	CUBA	0-3	17-25	18-25	16-25					
			QUATERFINALS											
No.	Date	Time		Teams		Set		2	3	Result p	er set ( 5		TOTAL	TIME
No. 10	Date 8-Jul	Time 18:00	2nd B (CANADA)	Teams vs	3rd A (ST.VINCENT)	Set 3-0	<b>1</b> 25-13		<b>3</b> 25-10			(points) POINTS	TOTAL	TIME
			2nd B <b>(CANADA)</b> 2nd A (BARBADOS)					25-14		4			TOTAL	TIME
10	8-Jul	18:00		vs vs	3rd A (ST.VINCENT)	3-0		25-14	25-10	4			TOTAL	TIME
10	8-Jul	18:00	2nd A (BARBADOS)	vs vs	3rd A (ST.VINCENT)	3-0		25-14	25-10	4	5	POINTS points)		
10 11	8-Jul 8-Jul	18:00 20:00	2nd A (BARBADOS)	vs vs DN 5	3rd A (ST.VINCENT)	3-0 1-3 Set	21-25	25-14 25-19 2	25-10 21-25	4 23-25 Result p 4	5 ber set (	POINTS	TOTAL	TIME
10 11 No.	8-Jul 8-Jul Date	18:00 20:00 Time	2nd A (BARBADOS) FINAL CLASSIFICATIO	vs vs DN 5 Teams	3rd A (ST.VINCENT) 3rd B ( <b>GUATEMALA</b> )	3-0 1-3 Set	21-25	25-14 25-19 2	25-10 21-25 3	4 23-25 Result p 4	5 ber set (	POINTS points)		
10 11 No.	8-Jul 8-Jul Date	18:00 20:00 Time	2nd A (BARBADOS)	vs vs DN 5 Teams	3rd A (ST.VINCENT) 3rd B ( <b>GUATEMALA</b> )	3-0 1-3 Set	21-25	25-14 25-19 2 24-26	25-10 21-25 3 25-23	4 23-25 Result p 4	5 eer set (j 5 eer set (	POINTS points) POINTS points)	TOTAL	TIME
10 11 No. 12	8-Jul 8-Jul Date 9-Jul	18:00 20:00 Time 16:00	2nd A (BARBADOS) FINAL CLASSIFICATIO	vs vs DN 5 Teams vs	3rd A (ST.VINCENT) 3rd B ( <b>GUATEMALA</b> )	3-0 1-3 Set 1-3	21-25 1 17-25	25-14 25-19 2	25-10 21-25 3 25-23	4 23-25 Result p 4 18-25 Result p	5 er set ( 5	POINTS points) POINTS		
10 11 No. 12 No.	8-Jul 8-Jul Date 9-Jul	18:00 20:00 Time 16:00	2nd A (BARBADOS) FINAL CLASSIFICATIO (ST.VINCENT) Loser of M10 SEMIFINALS	vs vs ON 5 Teams Teams	3rd A (ST.VINCENT) 3rd B (GUATEMALA) Loser of M11 (BARBADOS)	3-0 1-3 Set 1-3 Set	21-25 <b>1</b> 17-25 <b>1</b> 25-15	25-14 25-19 2 24-26	25-10 21-25 3 25-23 3 25-23	4 23-25 Result p 4 18-25 Result p	5 eer set (j 5 eer set (	POINTS points) POINTS points)	TOTAL	TIME
10 11 No. 12 No. 13	8-Jul 8-Jul Date 9-Jul Date	18:00 20:00 Time 16:00 Time 18:00	2nd A (BARBADOS) FINAL CLASSIFICATIO (ST.VINCENT) Loser of M10 SEMIFINALS (CUBA) 1st B	vs vs DN 5 Teams vs vs vs	3rd A (ST.VINCENT) 3rd B (GUATEMALA) Loser of M11 (BARBADOS) Winner of M11* (GUATEMALA)	3-0 1-3 Set 1-3 Set 3-0	21-25 <b>1</b> 17-25 <b>1</b> 25-15	25-14 25-19 24-26 24-26 22-15	25-10 21-25 3 25-23 3 25-23	4 23-25 Result p 4 18-25 Result p	5 eer set (j 5 eer set (	POINTS points) POINTS points)	TOTAL	TIME
10 11 No. 12 No. 13	8-Jul 8-Jul Date 9-Jul Date	18:00 20:00 Time 16:00 Time 18:00	2nd A (BARBADOS) FINAL CLASSIFICATIO (ST.VINCENT) Loser of M10 SEMIFINALS (CUBA) 1st B (UNITED STATES) 1st A	vs vs DN 5 Teams vs vs vs	3rd A (ST.VINCENT) 3rd B (GUATEMALA) Loser of M11 (BARBADOS) Winner of M11* (GUATEMALA)	3-0 1-3 Set 1-3 Set 3-0	21-25 <b>1</b> 17-25 <b>1</b> 25-15	25-14 25-19 24-26 24-26 22-15	25-10 21-25 3 25-23 3 25-23	4 23-25 Result p 4 18-25 Result p	5 ner set ( 5	POINTS points) POINTS POINTS POINTS	TOTAL	TIME
10 11 No. 12 No. 13 14	8-Jul 8-Jul Date 9-Jul 9-Jul	18:00 20:00 16:00 18:00 20:00	2nd A (BARBADOS) FINAL CLASSIFICATIO (ST.VINCENT) Loser of M10 SEMIFINALS (CUBA) 1st B (UNITED STATES) 1st A	vs vs DN 5 Teams vs vs vs vs vs	3rd A (ST.VINCENT) 3rd B (GUATEMALA) Loser of M11 (BARBADOS) Winner of M11* (GUATEMALA)	3-0 1-3 Set 1-3 Set 3-0 3-0	21-25 <b>1</b> 17-25 <b>1</b> 25-15 25-9 <b>1</b>	25-14 25-19 24-26 24-26 25-15 26-24	25-10 21-25 3 25-23 25-23 25-17 25-21	4 23-25 Result p 4 18-25 Result p 4	5 ver set (j 5 5 5	POINTS points) POINTS POINTS POINTS points)	TOTAL	ТІМЕ

			FINALS									
No.	Date	Time	Teams	Set					per set	(points)		
					1	2	3	4	5	POINTS	TOTAL	TIME
16	10-Jul	18:00	(GUATEMALA)Loser of M13 vs Loser of M14	(CANADA) 0-3	13-25	12-25	19-25					
17	10-Jul	20:00	(CUBA) Winner of M13 vs Winner of M14 (UI	NITED STATES) 1-3	17-25	27-29	25-19	22-25				

\*NOTE1: For the Classification, Quarterfinal and Semifinal Rounds, according to the FIVB General Competition Regulations, it must be avoided that teams from the same group play each other.

\*NOTE2: According to the established competition format and the FIVB General Regulations, for the Classification, Quarterfinal and Semifinal Rounds, if three teams from the same group qualify, the match between highest ranked team and lowest ranked team of their Preliminary Round will be repeated.

\*NOTE3: Loser of M14 = Loser of Match #14, etc.





#### MATCHES RESULTS

							Pool A						
No	Date		Team	2	Set		Result	t per set (p	points)		Total	Time	Spectators
NO	Duto		ream	5	001	1	2	3	4	5	Points	1 mile	opectators
1	2016-07-05	USA	-	BAR	3-0	25-15	25-15	25-16			75-46	1:00	100
4	2016-07-06	BAR	-	VIN	3-0	25-23	25-19	25-17			75-59	1:05	100
7	2016-07-07	VIN	-	USA	0-3	11-25	12-25	10-25			33-75	0:54	100
							Pool B						

No	Date		Team	c	Set		Result	t per set (p	oints)		Total	Time	Spectators
NO	Date		Team	5	Sel	1	2	3	4	5	Points	nme	Specialors
2	2016-07-05	TRI	-	CUB	0-3	15-25	6-25	16-25			37-75	1:05	200
3	2016-07-05	CAN	-	GUA	3-0	25-12	25-18	25-15			75-45	1:04	300
5	2016-07-06	CUB	-	GUA	3-0	25-17	25-17	25-10			75-44	1:01	100
6	2016-07-06	CAN	-	TRI	3-0	25-19	25-9	25-18			75-46	1:07	500
8	2016-07-07	GUA	-	TRI	3-0	25-21	25-12	25-17			75-50	1:08	200
9	2016-07-07	CAN	-	CUB	0-3	17-25	18-25	16-25			51-75	1:07	350

						Qu	arterfin	als					
No	Date	Total	Time	Spectators									
NO	Date		Team	5	Set	1	2	3	4	5	Points	Time	Specialors
10	2016-07-08	CAN	-	VIN	3-0	25-13	25-14	25-10			75-37	0:57	200
11	2016-07-08	BAR	-	GUA	1-3	21-25	25-19	21-25	23-25		90-94	1:41	100
						Final C	lassific	ation 5	5				

						lassing						
No	Date	Teams	Set		Result	t per set (	points)		Total	Time	Spectators	
NO	Date		reams	Sel	1	2	3	4	5	Points	Time	Specialors
12	2016-07-09	VIN	- BAR	1-3	17-25	24-26	25-23	18-25		84-99	1:27	100
					S	emifina	ls					

						0	emma	13					
No	Date		Team	•	Set		Result	per set (p	points)		Total	Time	Spectators
NO	Date		ream	5	Jei	1	2	3	4	5	Points	TIME	Specialors
13	2016-07-09	CUB	-	GUA	3-0	25-15	25-15	25-17			75-47	1:07	300
14	2016-07-09	USA	-	CAN	3-0	25-9	26-24	25-21			76-54	1:14	600
									_				

#### **Final Classification 6/7**

No	Date		Toomo		Set		Result	per set (	points)		Total	Time	Spectators
NO	Date		Teams		Sel	1	2	3	4	5	Points	Time	Specialors
15	2016-07-10	TRI	-	VIN	1-3	26-24	19-25	19-25	21-25		85-99	1:41	125
						F	inal 3/4	4					

No	Date	To	ams	Set		Result	per set (	points)		Total	Time	Spectators			
NO	Date	160	anns	Jei	1	2	3	4	5	Points	IIIIE	opeciaiors			
16	2016-07-10	GUA	- CAN	0-3	13-25	12-25	19-25			44-75	1:03	500			
	Final 1/2														
No	Date	Tos	ams	Set		Result	per set (	points)		Total	Time	Spectators			
NO	Date	100	41115	Oel	1	2	3	4	5	Points	TIME	opectators			
17	2016-07-10	CUB	- USA	1-3	17-25	27-29	25-19	22-25		91-98	1:42				











### 2016 Men U21 Continental Championship

P-4 Collated results & ranking Results of 10 July 2016



					P	ool	Α											
Dk	Codo	Teem	Ма	tch	es	Dto		Res	sults	s det	ails			Se	ets		Points	
RK	Code	Team	W	L	Т	Pts	3-0	3-1	3-2	2-3	1-3	0-3	W	L	Ratio	W	L	Ratio
1	USA	USA	2	0	2	10	2	0	0	0	0	0	6	0	MAX	150	79	1.898
2	BAR	Barbados	1	1	2	5	1	0	0	0	0	1	3	3	1.000	121	134	0.902
3	VIN	Saint Vincent and the Grenadin	0	2	2	0	0	0	0	0	0	2	0	6	0.000	92	150	0.613
					P	ool	В											

						•••	_											
Ы	Code	Toom	Ν	atch	es	Pts		Res	sults	s det	ails			Se	ets		Points	
K	Coue	Tealli	W	L	Т	<b>F15</b>	3-0	3-1	3-2	2-3	1-3	0-3	W	L	Ratio	W	L	Ratio
1	CUB	Cuba	3	0	3	15	3	0	0	0	0	0	9	0	MAX	225	132	1.704
2	CAN	Canada	2	1	3	10	2	0	0	0	0	1	6	3	2.000	201	166	1.210
3	GUA	Guatemala	1	2	3	5	1	0	0	0	0	2	3	6	0.500	164	200	0.820
4	TRI	Trinidad and Tobago	0	3	3	0	0	0	0	0	0	3	0	9	0.000	133	225	0.591









VOLLEYBALL • Match result 2016 Men U21 NORCECA Continental Championship Final Classification 6/7 (Places 6-7)											FIV3	
Match: 15	5 Date:	10/07/2016 <b>Spec</b>	tators:	125	Teams	Set	s 1	2	3	4	5	Total
	atineau, (				TRI	1	27	19	19	21		86
	•	ortif de Gatineau			VIN	3	25	25	25	25		100
Match du	ration: S	tart: 16:00 End: 17:50	) Total: 1	:50		Set duratio	<b>n</b> 0:31	0:22	0:24	0:24		1:41
Referees:	CIFUEN	ITES, Geraldo (GUA) &	MEDINA,	, Frank (	(CUB)							
TRI • Trini	dad and	Tobago	1234	5 Pts	VIN • Sa	aint Vincen	t			12	34	5 Pts
2       Pounder Evlon(MB)				3 31 3 3 1 11 2 1	2 Fr 3 W 4 Ha 5 Tr 6 Fr 7 Ca 8 L M 9 Q 10 Fr 11 D	enry Bevin(OP ranklyn Asmon /elcome Delsh arvey Jerry(S) nomas Marcus ranklyn Leonar aine Shevron(S artin Jad(L) uashie Deandr ranklyn Ronald ublin Maxian(O mart Vivian(MB	d(OH) un(OH) (MB) do(OP) S) e(MB) o(OP) H)					16 8 16 1 4 20
Coach: Assistant:	GIDEON	DICKSON (TTO)			Coach: Assistar	Vance Ar nt: Marlon W						
		TEAMS	S AND P	LAYEF	RS PER	FORMAN	CES					
Won Pts	Total Atts	No Name		Sco Sk	ring ills	Won Pts	Total Atts	No N	lame			
45	117	Total Team				53	115		l Team			
30	63	7 Phillip Marlon(OH)		Sp	ike	18	43 35			n Ronal		
9 23 14 Roberts Adriel (MB)						16	35		-rankiyr	n Asmor	iu(OH	)

30	63	7 Phillip Marion(OH)	Spike	18	43	10 Franklyn Ronaldo(OP)
9	23	14 Roberts Adriel (MB)		16	35	2 Franklyn Asmond(OH)
5	50	Total Team		7	40	Total Team
2	20	14 Roberts Adriel (MB)	Block	3	11	5 Thomas Marcus(MB)
1	1	18 Stewart Daynte(OH)		1	7	9 Quashie Deandre(MB)
5	86	Total Team		5	98	Total Team
3	20	8 Donald Kameron(S)	Serve	4	19	5 Thomas Marcus(MB)
1	8	17 Moore Marcus(S)		1	12	10 Franklyn Ronaldo(OP)
31		Total Team	Opp. error	35		Total Team
86	253	Total Team	Total	100	253	Total Team
00	200					
31	83	7 Phillip Marlon(OH)	Best Scorer	20	58	10 Franklyn Ronaldo(OP)
				20 Excellent	58 Total Atts	10 Franklyn Ronaldo(OP) No Name
31	83 Total	7 Phillip Marlon(OH)	Best Scorer Non scoring		Total	
31 Excellent	83 Total Atts	7 Phillip Marlon(OH) No Name	Best Scorer Non scoring Skills	Excellent	Total Atts	No Name
31 Excellent 7	83 Total Atts 87	7 Phillip Marlon(OH) No Name Total Team	Best Scorer Non scoring	Excellent	Total Atts 91	No Name Total Team
31 Excellent 7	83 Total Atts 87 12	7 Phillip Marlon(OH) No Name Total Team 17 Moore Marcus(S)	Best Scorer Non scoring Skills Dig	Excellent 12 3	<b>Total</b> <b>Atts</b> <b>91</b> 18	No Name Total Team 8 Martin Jad(L)
31 Excellent 7 2 1	83 Total Atts 87 12 2	7 Phillip Marlon(OH) No Name Total Team 17 Moore Marcus(S) 9 Wright Rashaun(MB)	Best Scorer Non scoring Skills	<b>Excellent</b> 12 3 2	<b>Total</b> <b>Atts</b> <b>91</b> 18 22	No Name Total Team 8 Martin Jad(L) 2 Franklyn Asmond(OH)
31 Excellent 7 2 1 38	83 Total Atts 87 12 2 115	7 Phillip Marlon(OH) No Name Total Team 17 Moore Marcus(S) 9 Wright Rashaun(MB) Total Team	Best Scorer Non scoring Skills Dig	Excellent 12 3 2 36	Total Atts 91 18 22 113	No Name Total Team 8 Martin Jad(L) 2 Franklyn Asmond(OH) Total Team
31 Excellent 7 2 1 38 38	83 Total Atts 87 12 2 115 99	7 Phillip Marlon(OH) No Name Total Team 17 Moore Marcus(S) 9 Wright Rashaun(MB) Total Team 8 Donald Kameron(S)	Best Scorer Non scoring Skills Dig Set	Excellent 12 3 2 36 35	<b>Total</b> <b>Atts</b> <b>91</b> 18 22 <b>113</b> 94	No Name Total Team 8 Martin Jad(L) 2 Franklyn Asmond(OH) Total Team 7 Caine Shevron(S)

Starting line-up
 Substitute
 Opp = Opponent

Pts = Points scored Atts = Attempts

nn = CaptainL = Libero









P-2 VOLLEYBA 2016 Men U21 NOR Final 3/4 (Places 3-4)				mpio	nshi	p			Fľ	V3.
City: Gatineau, QC	tators:	500	Teams GUA	Sets 0	1 13	<b>2</b> 12	<b>3</b> 19	4	5	Total 44
Hall:Centre Sportif de GatineauMatch duration:Start: 18:31End:19:40	Total: 1:0	)9	CAN Set du	3 ration	25 0:20	25 0:21	25 0:22			75 1:03
1       Paz Vicente Jonatan (OH)         2       Lopez Santiago Carlos(OH)         3       Chacon Pelaez Wagner(OH)         4       L Santa Cruz Molina Luis(L)         5       Flores Diaz Erik (OP)         6       Pineda Fuentes Edras (MB)         7       Ruano Poron Adan(S)         8       Rodriguez Saldaña Sergy (OP)         9       Maldonado Espina Edgar (S)         10       De Los Angeles Mazari Cristian (MB)         11       Mendoza Villatoro Ricardo (MB)	2 3 4 5	8 5 7 2 4	CAN • Canada1Risso Elija2Vernon-Ev4Sani Taryo5Loeppky E7L9Mawdsley10Eshenko F11Gavlas Ch13Passalent14Epp Derek15Kern Jacob	h(OH) rans Sha g(OH) rrdan(L) Matthew Pearson( ristophe Matthew c(S) b(OH)	v(MB) MB) r Jay(S) v(MB)	,			3 4	5 Pts 13 12 2 9 1 4 3 5
16 L Quiñonez Lorenzana Gabriel (L) Coach: Reider LUCAS (CUB) Assistant: Kenneth GRANT (GUA)			16 Gyimah Da Coach: Brou Assistant: Chu	usseau	, Gino				-	/

#### **TEAMS AND PLAYERS PERFORMANCES**

Won Pts	Total Atts	No Name	Scoring Skills	Won Pts	Total Atts	No Name
24	63	Total Team		40	69	Total Team
7	16	2 Lopez Santiago Carlos(OH)	Spike	12	21	2 Vernon-Evans Sharone(OH)
7	18	5 Flores Diaz Erik (OP)	_	9	15	4 Sani Taryq(OH)
1	19	Total Team		5	31	Total Team
1	1	2 Lopez Santiago Carlos(OH)	Block	2	9	9 Mawdsley Matthew(MB)
				1	1	5 Loeppky Eric(OH)
1	46	Total Team		11	73	Total Team
1	8	3 Chacon Pelaez	Serve	4	8	15 Kern Jacob(OH)
				3	15	4 Sani Taryq(OH)
18		Total Team	Opp. error	19		Total Team
44	128	Total Team	Total	75	173	Total Team
8	25	2 Lopez Santiago Carlos(OH)	Best Scorer	13	30	2 Vernon-Evans Sharone(OH)
Excellent	Total Atts	No Name	Non scoring Skills	Excellent	Total Atts	No Name
15	67	Total Team		27	45	Total Team
7	14	4 Santa Cruz Molina Luis(L)	Dig	11	13	7 Pereira Jordan(L)
4	7	2 Lopez Santiago Carlos(OH)		4	4	4 Sani Taryq(OH)
37	66	Total Team	Cat	32	66	Total Team
35	54	7 Ruano Poron Adan(S)	Set	32	61	14 Epp Derek(S)
36	62	Total Team	Reception	28	42	Total Team
19	29	3 Chacon Pelaez	Success - Faults	9	16	2 Vernon-Evans Sharone(OH)
10	17	4 Santa Cruz Molina Luis(L)	# Attempts			

Starting line-up Substitute Opp = Opponent

Atts = Attempts

Pts = Points scored nn = Captain L = Libero









P-2 VOLLEY	'BALL	<ul> <li>Mat</li> </ul>	ch result							
2016 Men U21 N Final 1/2 (Places 1-		A Conti	nental Cha	mpio	nshi	р			FI	<b>B</b>
Match: 17 Date: 10/07/2016 S	pectators:	500	Teams	Sets	1	2	3	4	5	Total
City: Gatineau, QC			CUB	1	17	27	25	22		91
Hall: Centre Sportif de Gatineau			USA	3	25	29	19	25		98
Match duration: Start: 20:27 End: 22	2:18 Total:	1:51	Set du			0:31	0:24	0:25		1:42
			Set du	ation	0.22	0.51	0.24	0.25		1.42
Referees: BUNYAN, Ryan (CAN) & YE	EARWOOD	Sherry (E	BAR)							
CUB • Cuba	1234	5 Pts	USA • USA					12	34	5 Pts
1 Masso Alvarez José Israel(MB)		2	2 Ensing Ky	le(OP)						20
2 Lopez Castro Miguel Angel(OH)		14	4 Devilbiss F	Reese(C	)H)					
4 Taboada Diaz Livan (S)		1	5 Cole Jack	· ·						
6 Camejo Pedroso Jorge Alain(S)		2	6 Huhmann	-	. ,					8
<ol> <li>Gutierrez Suarez Miguel David(OH)</li> <li>Herrera Cabrera Raciel Orlando(OH)</li> </ol>		14	9 Stadick Sc 10 Tuaniga Jo	. ,						8 2
13 Romero Gonzalez Jose Carlos(OP)		19	12 Matautia A		,					2
15     Flores Quesada Rey Issac(MB)		13	13 Wexter Mi	•	,					1
16 Alonso Arce Roamy Raul(MB)		9	17 Worsley Jo		,					•
19 L Salazar Rubiera Lionnis(L)			18 L Douglas M	• •	,			LΪ	Ľι	
			19 Ewert Jord	lan(OH)						19
			20 Missry Dyl	an(OH)						11
Coach: JESUS ANGEL CRUZ LOP (CI	,			ack, Ja						
Assistant: VICTOR ANDRES GARCIA (C	UB)		Assistant: Care	son, Jo	nah (U	SA)				

#### **TEAMS AND PLAYERS PERFORMANCES**

Won Pts	Total Atts	No Name	Scoring Skills	Won Pts	Total Atts	No Name
54	115	Total Team		55	106	Total Team
16	32	13 Romero Gonzalez Jose	Spike	18	34	19 Ewert Jordan(OH)
13	33	2 Lopez Castro Miguel		15	25	2 Ensing Kyle(OP)
4	49	Total Team		11	67	Total Team
1	7	2 Lopez Castro Miguel	Block	4	15	2 Ensing Kyle(OP)
1	6	10 Gutierrez Suarez Miguel		2	7	9 Stadick Scott(MB)
3	92	Total Team		3	97	Total Team
2	16	13 Romero Gonzalez Jose	Serve	1	17	6 Huhmann George(MB)
1	18	10 Gutierrez Suarez Miguel		1	15	2 Ensing Kyle(OP)
30		Total Team	Opp. error	29		Total Team
91	256	Total Team	Total	98	270	Total Team
19	52	13 Romero Gonzalez Jose	Best Scorer	20	55	2 Ensing Kyle(OP)
Excellent	Total Atts	No Name	Non scoring Skills	Excellent	Total Atts	No Name
28	78	Total Team		27	78	Total Team
12	19	19 Salazar Rubiera Lionnis(L)	Dig	7	13	2 Ensing Kyle(OP)
4	9	10 Gutierrez Suarez Miguel		6	9	18 Douglas Matthew(L)
80	114	Total Team	Cat	73	103	Total Team
39	50	4 Taboada Diaz Livan (S)	Set	67	86	10 Tuaniga Joshua(S)
67	88	Total Team	Reception	58	81	Total Team
21	23	2 Lopez Castro Miguel	Success - Faults	25	32	19 Ewert Jordan(OH)
28	37	19 Salazar Rubiera Lionnis(L)	# Attempts	18	25	18 Douglas Matthew(L)

Starting line-up Substitute Opp = Opponent

Atts = Attempts

Pts = Points scored nn = Captain L = Libero









### P-5 VOLLEYBALL • Players ranking by skills

# FIVE |

### 2016 Men U21 NORCECA Continental Championship





# **Best Scorers**

Rk	No	Name	Team	Spike	Block	Serve	Total
1	5	Flores Diaz Erik (OP)	GUA	65	5	2	72
2	2	Lopez Castro Miguel Angel(OH)	CUB	53	5	11	69
3	7	Phillip Marlon(OH)	TRI	64	2	1	67
4	10	Gutierrez Suarez Miguel David(OH)	CUB	43	5	18	66
5	13	Romero Gonzalez Jose Carlos(OP)	CUB	49	3	13	65
6	10	Franklyn Ronaldo(OP)	VIN	53	2	2	57
6	2	Vernon-Evans Sharone(OH)	CAN	49	5	3	57
8	5	Loeppky Eric(OH)	CAN	38	7	8	53
9	3	Cyrus Carlos(OP)	BAR	44	4	3	51
10	2	Franklyn Asmond(OH)	VIN	42	1	6	49
11	3	Chacon Pelaez Wagner(OH)	GUA	43	2	2	47
12	2	Lopez Santiago Carlos(OH)	GUA	40	3	ō	43
13	16	Alonso Arce Roamy Raul(MB)	CUB	30	10	2	42
13	5	Thomas Marcus(MB)	VIN	23	12	7	42
15	14	Roberts Adriel (MB)	TRI	31	5	1	37
15					5		
	16	Gyimah Deanan(MB)	CAN	26		4	37
17	19		USA	33	2	1	36
17	2	Ensing Kyle(OP)	USA	27	7	2	36
19	5	Niles Adam(OH)	BAR	18	8	8	34
20	20	Missry Dylan(OH)	USA	28	5	0	33
21	4	Sani Taryq(OH)	CAN	24	1	5	30
22	1	Masso Alvarez José Israel(MB)	CUB	24	4	0	28
23	6	Huhmann George(MB)	USA	19	5	2	26
23	13	Mayers Ahkeem(S)	BAR	23	1	2	26
23	10	Eshenko Pearson(MB)	CAN	20	6	0	26
26	8	Stapleton Andriy(OH)	BAR	22	1	2	25
27	9	Mawdsley Matthew(MB)	CAN	16	5	1	22
27	11	Mendoza Villatoro Ricardo (MB)	GUA	17	3	2	22
29	4	Devilbiss Reese(OH)	USA	12	0	5	17
29	1	Jordan Ashan (OH)	BAR	15	2	0	17
29	3	Welcome Delshun(OH)	VIN	13	2	2	17
32	9	Stadick Scott(MB)	USA	10	4	1	15
32	13	Passalent Matthew(MB)	CAN	14	0	1	15
32	15	Kern Jacob(OH)	CAN	7	3	5	15
35	12	Bishop Shamar(MB)	BAR	5	3	6	10
36	16	Doughty Paul(S)	BAR	7	4	2	13
37	13	Wexter Michael(OP)	USA	10		1	12
37	6	Pineda Fuentes Edras (MB)	GUA	8	4	0	12
			USA		4		12
39 40	12	Cole Jack(MB)		6 9	1	4 0	
	12	Matautia Austin(OH)	USA	-		-	10
40	9	Quashie Deandre(MB)	VIN	5	4	1	10
42	4	Taboada Diaz Livan (S)	CUB		8	0	9
42	11	Gavlas Christopher Jay(S)	CAN	6	2	1	9
44	8	Donald Kameron(S)	TRI		3	4	8
45	12	Noriega Nathanael(OH)	TRI	6	0	1	7
45	14	Epp Derek(S)	CAN	4	1	2	7
47	17	Worsley Joseph(S)	USA	2	4	0	6
47	17	Moore Marcus(S)	TRI	1	3	2	6
49	10	Tuaniga Joshua(S)	USA	1	1	3	5
49	7	Caine Shevron(S)	VIN	3	2	0	5
ota	l tou	rnament		1,124	185	152	1,461











### P-5 VOLLEYBALL • Players ranking by skills

### 2016 Men U21 NORCECA Continental Championship





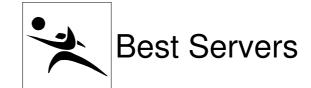
Limit: 15.00%

Rk	No	Name	Team	Spikes	Faults	Shots	Total Attempts	Succ. %
1	19	Ewert Jordan(OH)	USA	33	9	16	58	56.90
2	13	Romero Gonzalez Jose Carlos(OP)	CUB	49	6	36	91	53.85
3	10	Gutierrez Suarez Miguel David(OH)	CUB	43	11	26	80	53.75
4	2	Lopez Castro Miguel Angel(OH)	CUB	53	15	32	100	53.00
5	14	Roberts Adriel (MB)	TRI	31	11	17	59	52.54
6	5	Loeppky Eric(OH)	CAN	38	11	24	73	52.05
7	2	Ensing Kyle(OP)	USA	27	6	22	55	49.09
8	5	Flores Diaz Erik (OP)	GUA	65	23	51	139	46.76
9	20	Missry Dylan(OH)	USA	28	10	22	60	46.67
10	2	Vernon-Evans Sharone(OH)	CAN	49	15	47	111	44.14
Tota	I To	urnament		1,124	429	1,092	2,645	42.50



# **Best Blockers**

Rk	No	Name	Team	Kill Blocks	Faults	Rebounds	Total Attempts	Avg. by set
1	5	Thomas Marcus(MB)	VIN	12	10	15	37	0.71
2	16	Alonso Arce Roamy Raul(MB)	CUB	10	11	31	52	0.63
3	5	Niles Adam(OH)	BAR	8	8	14	30	0.57
4	2	Ensing Kyle(OP)	USA	7	5	11	23	0.54
5	4	Taboada Diaz Livan (S)	CUB	8	8	3	19	0.50
6	16	Gyimah Deanan(MB)	CAN	7	10	16	33	0.39
7	5	Loeppky Eric(OH)	CAN	7	13	8	28	0.39
8		Huhmann George(MB)	USA	5	6	21	32	0.38
9	14	Roberts Adriel (MB)	TRI	5	16	18	39	0.38
10	20	Missry Dylan(OH)	USA	5	11	1	17	0.38
Tota	I To	urnament		185	506	476	1,167	3.36



Rk	No	Name	Team	Aces	Faults	Serve Hits	Total Attempts	Avg. by set
1	10	Gutierrez Suarez Miguel David(OH)	CUB	18	12	51	81	1.13
2	13	Romero Gonzalez Jose Carlos(OP)	CUB	13	9	49	71	0.81
3	2	Lopez Castro Miguel Angel(OH)	CUB	11	10	47	68	0.69
4	5	Niles Adam(OH)	BAR	8	7	36	51	0.57
5	5	Loeppky Eric(OH)	CAN	8	12	22	42	0.44
6	12	Bishop Shamar(MB)	BAR	6	4	42	52	0.43
7	5	Thomas Marcus(MB)	VIN	7	9	34	50	0.41
8	4	Devilbiss Reese(OH)	USA	5	4	7	16	0.38
9	2	Franklyn Asmond(OH)	VIN	6	11	48	65	0.35
10	5	Cole Jack(MB)	USA	4	1	26	31	0.31
Tota	I To	urnament		152	316	1,840	2,308	2.76





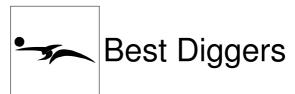




### **P-5** VOLLEYBALL • Players ranking by skills

### 2016 Men U21 NORCECA Continental Championship





Rk	No	Name	Team	Digs	Faults	Receptions	Total Attempts	Avg. by set
1	7	Pereira Jordan(L)	CAN	47	14	13	74	2.61
2	18	Douglas Matthew(L)	USA	23	6	10	39	1.77
3	19	Salazar Rubiera Lionnis(L)	CUB	26	18	17	61	1.63
4	4	Santa Cruz Molina Luis(L)	GUA	26	22	56	104	1.37
5	2	Ensing Kyle(OP)	USA	15	6	9	30	1.15
6	19	Ewert Jordan(OH)	USA	14	7	4	25	1.08
7	4	Packer Stephen(L)	BAR	15	18	32	65	1.07
8	5	Loeppky Eric(OH)	CAN	16	7	8	31	0.89
9	20	Missry Dylan(OH)	USA	11	7	8	26	0.85
10	8	Martin Jad(L)	VIN	13	19	36	68	0.76
Tota	l To	urnament		424	797	723	1,944	7.71



# **Best Setters**

Rk	No	Name	Team	Running Sets	Faults	Still Sets	Total Attempts	Avg. by set
1	10	Tuaniga Joshua(S)	USA	129	2	54	185	9.92
2	4	Taboada Diaz Livan (S)	CUB	148	3	90	241	9.25
3	7	Ruano Poron Adan(S)	GUA	138	8	216	362	7.26
4	8	Donald Kameron(S)	TRI	90	7	186	283	6.92
5	11	Gavlas Christopher Jay(S)	CAN	123	-	65	188	6.83
6	7	Caine Shevron(S)	VIN	109	17	226	352	6.41
7	16	Doughty Paul(S)	BAR	87	4	208	299	6.21
8	14	Epp Derek(S)	CAN	88	3	68	159	4.89
9	6	Camejo Pedroso Jorge Alain(S)	CUB	46	2	26	74	2.88
10	17	Worsley Joseph(S)	USA	19	-	23	42	1.46
Tota	il To	urnament		1,044	85	1,454	2,583	18.98



# **Best Receivers**

Limit: 20.00%

Rk	No	Name	Team	Excellents	Faults	Serve Receptions	Total Attempts	Eff. %
1	7	Pereira Jordan(L)	CAN	79	4	19	102	73.53
2	20	Missry Dylan(OH)	USA	27	1	12	40	65.00
3	2	Lopez Castro Miguel Angel(OH)	CUB	52	-	29	81	64.20
4	19	Ewert Jordan(OH)	USA	33	1	16	50	64.00
5	19	Salazar Rubiera Lionnis(L)	CUB	56	3	31	90	58.89
6	18	Douglas Matthew(L)	USA	37	-	37	74	50.00
7	2	Vernon-Evans Sharone(OH)	CAN	31	2	27	60	48.33
8	10	Gutierrez Suarez Miguel David(OH)	CUB	32	1	32	65	47.69
9	3	Chacon Pelaez Wagner(OH)	GUA	54	8	59	121	38.02
10	2	Lopez Santiago Carlos(OH)	GUA	32	8	39	79	30.38
Tota	I To	urnament		816	160	1,010	1,986	33.03









# 2016 Men U21 NORCECA Continental Championship





# Best Liberos

Rk	No	Name	Team	Excellents	Faults	In play	Total attempts	Avg. by set
1	7	Pereira Jordan(L)	CAN	126	18	32	176	7.00
2	19	Salazar Rubiera Lionnis(L)	CUB	82	21	48	151	5.13
3	18	Douglas Matthew(L)	USA	60	6	47	113	4.62
4	4	Santa Cruz Molina Luis(L)	GUA	69	34	106	209	3.63
5	8	Martin Jad(L)	VIN	49	31	118	198	2.88
6	4	Packer Stephen(L)	BAR	37	21	78	136	2.64
7	11	Beckles Tyrique(L)	TRI	17	16	41	74	1.31
8	16	Quiñonez Lorenzana Gabriel (L)	GUA	10	10	14	34	0.53
9	3	Davidson Marley(L)	TRI	2	5	14	21	0.15











### P-6 VOLLEYBALL • Teams ranking by skills

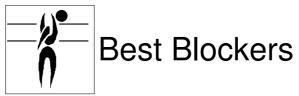
### 2016 Men U21 NORCECA Continental Championship



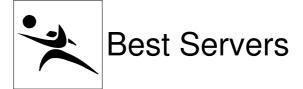


Limit: 15.00%

Rk	Team	Spikes	Faults	Shots	Total Attempts	Succ. %
1	CUB Cuba	203	35	127	365	55.62
2	USA USA	157	39	90	286	54.90
3	CAN Canada	204	51	163	418	48.80
4	GUA Guatemala	177	67	226	470	37.66
5	BAR Barbados	136	76	159	371	36.66
6	VIN Saint Vincent	140	88	175	403	34.74
7	TRI Trinidad and Tobago	107	73	152	332	32.23
Tota	I Tournament	1,124	429	1,092	2,645	42.50



Rk	Team		Kill Blocks	Faults	Rebounds	Total Attempts	Avg. by set
1	USA	USA	31	51	64	146	2.38
2	CUB	Cuba	35	89	79	203	2.19
3	CAN	Canada	37	93	65	195	2.06
4	BAR	Barbados	23	72	67	162	1.64
5	VIN	Saint Vincent	23	79	42	144	1.35
6	TRI	Trinidad and Tobago	17	54	62	133	1.31
7	GUA	Guatemala	19	68	97	184	1.00
Tota	l Tourn	ament	185	506	476	1,167	3.36



Rk	Team	Aces	Faults	Serve Hits	Total Attempts	Avg. by set
1	CUB Cuba	44	43	300	387	2.75
2	CAN Canada	32	64	302	398	1.78
3	BAR Barbados	23	50	237	310	1.64
4	USA USA	19	44	260	323	1.46
5	VIN Saint Vincent	18	52	244	314	1.06
6	TRI Trinidad and Tobago	9	21	192	222	0.69
7	GUA Guatemala	7	42	305	354	0.37
Tota	al Tournament	152	316	1,840	2,308	2.76











### P-6 VOLLEYBALL • Teams ranking by skills

### 2016 Men U21 NORCECA Continental Championship





Rk	Team		Digs	Faults	Receptions	Total Attempts	Avg. by set
1	CAN	Canada	114	88	50	252	6.33
2	USA	USA	79	75	56	210	6.08
3	CUB	Cuba	77	96	71	244	4.81
4	GUA	Guatemala	63	196	171	430	3.32
5	BAR	Barbados	35	89	133	257	2.50
6	VIN	Saint Vincent	40	124	126	290	2.35
7	TRI	Trinidad and Tobago	16	129	116	261	1.23
Tota	l Tourn	ament	424	797	723	1,944	7.71



Rk	Team		Running Sets	Faults	Still Sets	Total Attempts	Avg. by set
1	CUB	Cuba	203	6	144	353	12.69
2	CAN	Canada	223	11	158	392	12.39
3	USA	USA	161	3	108	272	12.38
4	GUA	Guatemala	161	13	293	467	8.47
5	TRI	Trinidad and Tobago	92	14	222	328	7.08
6	VIN	Saint Vincent	113	29	271	413	6.65
7	BAR	Barbados	91	9	258	358	6.50
Tota	l Tourn	ament	1,044	85	1,454	2,583	18.98



Limit: 20.00%

Rk	Team		Excellents	Faults	Serve Receptions	Total Attempts	Eff. %
1	CAN	Canada	180	13	93	286	58.39
2	CUB	Cuba	144	6	94	244	56.56
3	USA	USA	106	8	69	183	53.55
4	GUA	Guatemala	144	53	176	373	24.40
5	BAR	Barbados	65	15	183	263	19.01
6	VIN	Saint Vincent	101	35	216	352	18.75
7	TRI	Trinidad and Tobago	76	30	179	285	16.14
Tota	l Tourn	ament	816	160	1,010	1,986	33.03











#### USA worlds-bound after winning U21 men's gold

GATINEAU, Canada, July 10, 2016 – Team USA's finesse won the day against Cuba's power, and the Americans are world championship-bound by virtue of a 3-1 (25-17, 29-27, 19-25, 25-22) gold-medal game victory at the U21 NORCECA Men's Continental Championship on Sunday.

The hotly anticipated final at Centre Sportif de Gatineau swung on the second set. Team USA surmounted a six-point deficit (17-11), setting up a frantic finish where USA prevailed on the sixth set point after leading scorer Kyle Ensing put down a free ball. In the closeout set, tournament most valuable player and top setter Josh Tuaniga and USA played from ahead, preventing Cuba from getting closer than two points after the first technical timeout. A Miguel David Gutierrez serving error sealed the result.

"This is super-awesome, being able to fight with this team, go through it all and see that each guy wants it just as much if not more," said Tuaniga, who crossed up Cuba with a no-look down ball to score the penultimate USA point. "Just to see the fire in our team. That's what makes all worth it. We've seen how much we love this game.

"Anything we do with 'USA' on the jersey, I love it. I just thank God for the opportunity. First time I've ever played Cuba. Such a great team. Such big arms."

Ensing was top shot with an efficient 20 points (including 15 kills from 25 attacks), while Jordan Ewert added 19 (18 kills from 34 attacks). Jose Carlos Romero paced Cuba with 19 points (16 kills from 32 attacks), while the outside-hitter combo of Gutierrez and Miguel Lopez each had 14. Ewert and Gutierrez were each named the tournament's top spikers.

Team USA converted 55-of-106 attacks (51.9 per cent) while Cuba made good on 54-of-115 (47.0%). The Americans' reception seldom wavered, as Cuba was limited to three aces.

"One of the things that we took pride in when we started training was we were not going to let anyone outwork us," USA coach Jay Hosack said. "That second game was the deciding factor. We talked about sending a message by sending a ball back in play – does not matter if it's a free ball or a down ball – just to say to them 'you got to do better than that.' After that they started making more errors. I could not be more proud of the way they played tonight.

"Kyle Ensing had 18 kills and zero errors and hit over 70 per cent for the match. That's huge. We'll take that any night of the week.

"Cuba's a very good team, very strong," Hosack added. "I would not be surprised if they were at worlds next year with an at-large berth. When you see teams like that for the whole week, they can bring some heat. I thought we took some of their swings away with our blocking schemes."

Cuba, understandably disappointed, stayed alive winning the third set. They couldn't sustain momentum, with the USA taking an 8-6 lead into the first technical timeout.

"Today we didn't play like us," Cuba coach Jesus Angel Cruz said. "We were very quiet. We didn't play like a Cuba team. Only the third set was good."

Cuba did not drop a set in their first four games, which included a win against Canada during the group stage.

"I feel bad – we didn't meet our target," said Roamy Alonso, who was named the tournament's top blocker. "It was the final and the team was under a lot of pressure."

Canada earned the bronze medal after defeating Guatemala 3-0 (25-13, 25-12, 25-19) on Sunday.



Tournament awards: Best Spiker – Jordan Ewert, USA Best Spiker – Miguel David Gutierrez, Cuba Best Blocker – Marcus Thomas, Saint Vincent Best Blocker – Roamy Alonso, Cuba Best Receiver – Jordan Pereira, Canada Best Server – Miguel Gutierrez Suarez, Cuba Best Digger – Jordan Pereira, Canada Best Setter – Josh Tuaniga, USA Best Libero – Jordan Pereira, Canada Best Opposite – Erik Flores, Guatemala Best Scorer – Erik Flores, Guatemala Most Valuable Player – Josh Tuaniga



#### Canada sweeps bronze-medal game against Guatemala at U21 men's championship

GATINEAU, Canada, July 10, 2016 – Canada nabbed the bronze medal by defeating Guatemala 3-0 (25-13, 25-12, 25-19) at the U21 NORCECA Men's Continental Championship on Sunday.

Sharone Vernon-Evans had a match-high 13 points (including an efficient 12 kills from 21 attacks) to help Canada, whose world championship qualification hopes were dashed by their semi-final loss to Team USA on Saturday, win in front of an appreciate host nation crowd at Centre Sportif de Gatineau. Canada also received 12 points from Taryq Sani and nine from captain Matthew Mawdsley. Guatemala's top shots were Carlos Lopez with eight points (seven kills from 16 attacks) and captain Erik Flores with seven (all kills, from 18 attacks).

"This is a huge stage for all of us – not a lot of us have been to this level," the 17-year-old Vernon-Evans said. "It's a big tournament, playing the Cubans and Americans. We had hoped to qualify [for the 2017 FIVB world U21 championship] but this is not the end. We'll do better next year. Next year is going to be better for sure. Once you've been there, the nerves are out."

Canada converted 40 of 69 attacks and Guatemala put down 24 of 63. Canada held out middle blocker Pearson Eshenko and setter C.J. Gavlas subbed in late, which was a precaution measure against aggravating injuries each had sustained earlier in the tourney. Derek Epp stepped into Gavlas' role.

"I think our players now know what the international level is about," Canada coach Gino Brousseau said. "They got to play the U.S. and Cuba. We told our players that this is just the beginning ...[Saturday] night was a tough loss. I am pleased our players put away our performance and kept going forward. Today they managed well.

"Our setter [Gavlas], his body was pretty banged up – same for our number 10, Pearson [Eshenko]," Brousseau said in reference to the lineup changes. "I didn't want to push them again. They gave so much, since the beginning. I have so much respect for those players. They have to play their season [in Canadian Interuniversity Sport]."

Save for wishing they could have made Canada sweat out the first two sets, Guatemala left the court with no regrets. By making the last four, they got in nine sets against Cuba and Canada, both significantly taller teams.

"In the first and second set, our energy was very low, and this is shown in the result," Flores said ."In the third set, we were more motivated and we finished the game in a better way. We need to concentrate more for a better result, and we could have done better. We achieved a good place in fourth in the tournament."

Guatemala's purpose for coming was to tune up for the upcoming Central America U23 championship, which is set for July 23-Aug. 1 in Panama.



"We would like to congratulate Team Canada because they played well," Guatemala coach Reider Lucas said. "We are going to get better from this experience. We have come to a high level tournament and we know our level. We can improve our play."

Barbados finished fifth in the tournament, with Saint Vincent and the Grenadines and Barbados finishing sixth and seventh.



### Saint Vincent earns sixth at U21 men's championship, overcoming Phillip's 31 points

GATINEAU, Canada, July 10, 2016 – Saint Vincent and the Grenadines finished their U21 NORCECA Men's Continental Championship in sixth place after defeating Trinidad and Tobago 3-1 (24-26, 25-19, 25-19, 25-21) in a hard-fought classification game.

Saint Vincent setter Shevron Caine kept his front-row mates well-fed at the Centre Sportif de Gatineau. Ronaldo Franklin scored 20 points (18 kills from 43 attacks), outside-hitter counterpart Asmond Franklin tallied 16 (all kills from 35 attacks) and middle Marcus Thomas also scored 16 (including a match-high four blocks). Trinidad and Tobago ran mostly through captain Marlon Phillips, who set a tournament single-high with 31 points (with 30 kills from 63 attacks).

Saint Vincent was a tough more proficient throughout the match, converting 53 of 115 (46.1 per cent) of its attacks whereas Trinidad was 45 of 117 (38.5%). Thomas also bounced back after taking a hard fall to the floor on the decisive point of the first set.

"Our performance today was very good compared with the other games we played," Saint Vincent captain Delshun Welcome said. "I believe if we had this performance that we played today, in our other matches, we would have had a win. We played really good even though some of our players were injured.

We dropped our game [level of intensity] in earlier matches – we typically play harder than this," added Welcome, who scored eight points. "Our game wasn't there, but today it was more of our game."

Nine Saint Vincent players are 18 or younger, indicating their core group of juniors have some potential.

"It was a much better performance today," Saint Vincent coach Vance Andrews said. "I think the team had really good composure in the game. In the other matches, they played in patches, but in this game they played more of a complete match.

"We are going back and working on all the mistakes we had in this tournament. I want to keep working with these guys."

The match slipped away from Trinidad in the second set, during the span between technical timeouts. Caine served six consecutive points to put Saint Vincent into a 16-12 lead. The defeat put Trinidad in seventh place.

"It was a hard way to finish the tournament after all of the work we put into developing," Trinidad setter Kameron Donald said. "It was not a satisfying loss because we did not achieve the goal we came with. Congratulations to Saint Vincent. They fought hard for the victory."

Trinidad's motivation to come to the U21, where it played Cuba and Canada in the group stage, was to help foster growth for Donald, Phillip and outside hitter Adriel Roberts (who scored 11 points on Sunday). All three teenagers are considered future senior team players.



"We have three guys who will factor in significantly as we push for the 2018 world championships," Gideon Dickson said. "We needed to give them exposure at a high-level competition. They did in fact have a good tournament."

Canada and Guatemala meet in the bronze-medal game later Sunday, while Cuba and USA play for the gold-medal and worlds berth to wrap the tournament.