



Go beyond your limits!





Competition Format and Match Schedule

| | | (| GROUP-A | | | | | | | | |
|------|-------|-------|---------|-----------------------|-----|-------|---------|---------|-----------|----------|---------|
| No. | Date | Time | | Teams | s | Set | | Result | per set (| (points) | |
| 140. | Dute | | | reum. | | 300 | 1 | 2 | 3 | 4 | 5 |
| 2 | 6-Jul | 21:00 | ANT | vs | AGU | 3 - 0 | 25 - 14 | 25 - 15 | 25 - 20 | | |
| 4 | 7-Jul | 9:00 | AGU | AGU vs BER SKN vs GRN | | | 15 - 25 | 22 - 25 | 25 - 27 | | |
| 6 | 7-Jul | 13:00 | SKN | vs | GRN | 0-3 | 21-25 | 22 -25 | 16 -25 | | |
| 8 | 7-Jul | 20:00 | BER | vs | ANT | 3 - 2 | 22 - 25 | 20 - 25 | 27 - 25 | 28 - 26 | 15 - 11 |
| 9 | 7-Jul | 22:00 | GRN | vs | AGU | 3 - 0 | 25 - 16 | 25 - 17 | 25 - 20 | | |
| 11 | 8-Jul | 11:00 | AGU | vs | SKN | 1-3 | 27 - 25 | 16-25 | 18 - 25 | 11-25 | |
| 12 | 8-Jul | 13:00 | BER | vs | GRN | 0-3 | 20-25 | 22 - 25 | 17 - 25 | | |
| 14 | 8-Jul | 19:00 | SKN | vs | BER | 0-3 | 21-25 | 12 - 25 | 14 - 25 | | |
| 15 | 8-Jul | 21:00 | GRN | vs | ANT | 0-3 | 21-25 | 18 - 25 | 21-25 | | |
| 16 | 9-Jul | 9:00 | ANT | vs | SKN | 3 - 1 | 22 - 25 | 25 - 11 | 25 - 20 | 25 - 11 | |

| | | (| GROUP-B | | | | | | | | |
|------|-------|-------|---------|------|----------|-------|---------|---------|-----------|----------|---------|
| No. | Date | Time | | Team | s | Set | | Result | per set (| (points) | |
| 140. | Date | IIIIC | | ream | . | 301 | 1 | 2 | 3 | 4 | 5 |
| 1 | 6-Jul | 18:00 | SXM | VS | DMA | 3 - 2 | 25 - 23 | 22 - 25 | 22 - 25 | 25 - 23 | 15 - 9 |
| 3 | 6-Jul | 23:00 | VIN | vs | LCA | 2-3 | 22 - 25 | 25 - 18 | 23 - 25 | 25 - 18 | 13 - 15 |
| 5 | 7-Jul | 11:00 | VIN | vs | SXM | 1-3 | 22 - 25 | 25 - 16 | 18 - 25 | 17 - 25 | |
| 7 | 7-Jul | 18:00 | DMA | vs | VIN | 0-3 | 21-25 | 17 - 25 | 20 -25 | | |
| 10 | 8-Jul | 9:00 | LCA | vs | DMA | 3 - 0 | 25 - 21 | 26 - 24 | 25 - 23 | | |
| 13 | 8-Jul | 17:00 | LCA | vs | SXM | 3-1 | 25 - 20 | 25 - 18 | 28 - 30 | 25 - 17 | |

| | FII | NAL CLA | ASSIFICATION | 7/8 | | | | | | | |
|-----|-------|---------|--------------|-------|-----|-----|---|--------|-----------|----------|---|
| No. | Date | Time | , | Team: | · | Set | | Result | per set (| (points) | |
| NO. | Date | IIIIe | | Calli | 3 | 361 | 1 | 2 | 3 | 4 | 5 |
| 17 | 9-Jul | 15:00 | SKN | vs | DMA | 0-0 | | | | | |

| | FII | VAL CLA | ASSIFICATION | 5/6 | | | | | | | |
|-----|-------|---------|--------------|-------|-----|-----|---|--------|-----------|----------|---|
| No. | Date | Time | - | [eam: | ç | Set | | Result | per set (| (points) | |
| NO. | Date | IIIIe | ' | Caiii | 3 | 361 | 1 | 2 | 3 | 4 | 5 |
| 18 | 9-Jul | 17:00 | BER | vs | VIN | 0-0 | | | | | |

| | | SE | MIFINALS | | | | | | | | |
|-----|-------|-------|----------|--------|-----|-----|---|--------|-----------|----------|---|
| No. | Date | Time | | Teams | | | | Result | per set (| (points) | |
| NO. | Date | IIIIe | ' | Cairis | , | Set | 1 | 2 | 3 | 4 | 5 |
| 19 | 9-Jul | 19:00 | LCA | vs | GRN | 0-0 | | | | | |
| 20 | 9-Jul | 21:00 | ANT | vs | SMX | 0-0 | | | | | |

| | | | FINALS | | | | | | | | | |
|-----|--------|--------|---------------|------------------|---------------|------|---|--------|---------|----------|---|---|
| No. | Date | Time | , | 'e am | · | Set | | Result | per set | (points) | | |
| NO. | Date | 111116 | | Calli | 3 | 3e t | 1 | 2 | 3 | 4 | 5 | • |
| 21 | 10-Jul | 18:00 | Loser of M19 | ser of M19 vs Lo | | 0-0 | | | | | | |
| 22 | 10-Jul | 20:00 | Winner of M19 | vs | Winner if M20 | 0-0 | | | | | | 1 |



P-4 Collated results & ranking Results as of 9 July 2022



MATCHES RESULTS

Pool A

| No | Date | | Toom | | Set | | Result | per set (| points) | | Total | Duration | Spectatore |
|----|-------------|-----|------|-----|-----|-------|--------|-----------|---------|-------|---------------|----------|------------|
| NO | Date | | Team | 15 | Set | 1 | 2 | 3 | 4 | 5 | Points | Duration | Spectators |
| 3 | 06-Jul-2022 | ANT | - | AGU | 3-0 | 25-14 | 25-15 | 25-20 | | | 75-49 | 1:15 | 120 |
| 4 | 07-Jul-2022 | AGU | - | BER | 0-3 | 15-25 | 22-25 | 25-27 | | | 62-77 | 1:14 | 50 |
| 6 | 07-Jul-2022 | SKN | - | GRN | 0-3 | 21-25 | 22-25 | 16-25 | | | 59-75 | 1:16 | 50 |
| 8 | 07-Jul-2022 | BER | - | ANT | 3-2 | 22-25 | 20-25 | 27-25 | 28-26 | 15-11 | 112-112 | 1:58 | 100 |
| 9 | 07-Jul-2022 | GRN | - | AGU | 3-0 | 25-16 | 25-17 | 25-20 | | | 75-53 | 2:39 | 30 |
| 11 | 08-Jul-2022 | AGU | - | SKN | 1-3 | 27-25 | 16-25 | 18-25 | 11-25 | | 72-100 | 1:44 | 40 |
| 12 | 08-Jul-2022 | BER | - | GRN | 0-3 | 20-25 | 22-25 | 17-25 | | | 59-75 | 1:14 | 40 |
| 14 | 08-Jul-2022 | SKN | - | BER | 0-3 | 21-25 | 12-25 | 14-25 | | | 47-75 | 1:06 | 80 |
| 15 | 08-Jul-2022 | GRN | - | ANT | 0-3 | 21-25 | 18-25 | 21-25 | | | 60-75 | 1:20 | 110 |
| 16 | 09-Jul-2022 | ANT | - | SKN | 3-1 | 22-25 | 25-11 | 25-20 | 25-11 | | 97-67 | 1:33 | 30 |

Pool B

| No | Date | - | Геат | • | Set | | Result | per set (| points) | | Total | Duration | Spectatore |
|----|-------------|-----|------|-----|-----|-------|--------|-----------|---------|-------|---------------|----------|------------|
| NO | Date | | eam | 5 | Set | 1 | 2 | 3 | 4 | 5 | Points | Duration | Spectators |
| 1 | 06-Jul-2022 | SXM | - | DMA | 3-2 | 25-23 | 22-25 | 22-25 | 25-23 | 15-9 | 109-105 | 2:00 | 95 |
| 2 | 06-Jul-2022 | VIN | - | LCA | 2-3 | 22-25 | 25-18 | 23-25 | 25-18 | 13-15 | 108-101 | 1:57 | 80 |
| 5 | 07-Jul-2022 | VIN | - | SXM | 1-3 | 22-25 | 25-16 | 18-25 | 17-25 | | 82-91 | 1:09 | 55 |
| 7 | 07-Jul-2022 | DMA | - | VIN | 0-3 | 21-25 | 17-25 | 20-25 | | | 58-75 | 1:15 | 75 |
| 10 | 08-Jul-2022 | LCA | - | DMA | 3-0 | 25-21 | 26-24 | 25-23 | | | 76-68 | 1:37 | 30 |
| 13 | 08-Jul-2022 | LCA | - | SXM | 3-1 | 25-20 | 25-18 | 28-30 | 25-17 | | 103-85 | 2:02 | 60 |

TEAM RANKING

Pool A

| DI | Codo | Team | M | atch | es | Pts | | Res | sults | det | ails | | | Se | ts | | Points | |
|----|------|---------------------|---|------|----|-----|-----|-----|-------|-----|------|-----|----|----|-------|-----|---------------|-------|
| KK | Code | Tealli | W | L | T | rıs | 3-0 | 3-1 | 3-2 | 2-3 | 1-3 | 0-3 | W | L | Ratio | W | L | Ratio |
| 1 | ANT | Antigua & Barbuda | 3 | 1 | 4 | 16 | 2 | 1 | 0 | 1 | 0 | 0 | 11 | 4 | 2.750 | 359 | 288 | 1.246 |
| 2 | GRN | Grenada | 3 | 1 | 4 | 15 | 3 | 0 | 0 | 0 | 0 | 1 | 9 | 3 | 3.000 | 285 | 246 | 1.158 |
| 3 | BER | Bermuda | 3 | 1 | 4 | 13 | 2 | 0 | 1 | 0 | 0 | 1 | 9 | 5 | 1.800 | 323 | 296 | 1.091 |
| 4 | SKN | Saint Kitts & Nevis | 1 | 3 | 4 | 5 | 0 | 1 | 0 | 0 | 1 | 2 | 4 | 10 | 0.400 | 273 | 319 | 0.855 |
| 5 | AGU | Anguilla | 0 | 4 | 4 | 1 | 0 | 0 | 0 | 0 | 1 | 3 | 1 | 12 | 0.083 | 236 | 327 | 0.721 |

Pool B

| Dk | Code | Toom | N | atch | nes | Pts | | Res | sults | det | ails | | | Se | ets | | Points | |
|----|------|--------------------------------|---|------|-----|-----|-----|-----|-------|-----|------|-----|---|----|-------|-----|--------|-------|
| ΝN | Code | Tedili | W | L | Т | rıs | 3-0 | 3-1 | 3-2 | 2-3 | 1-3 | 0-3 | W | L | Ratio | W | L | Ratio |
| 1 | LCA | Saint Lucia | 3 | 0 | 3 | 12 | 1 | 1 | 1 | 0 | 0 | 0 | 9 | 3 | 3.000 | 280 | 261 | 1.072 |
| 2 | SXM | Dutch Saint Maarten | 2 | 1 | 3 | 8 | 0 | 1 | 1 | 0 | 1 | 0 | 7 | 6 | 1.166 | 285 | 290 | 0.982 |
| 3 | VIN | Saint Vincent & The Grenadines | 1 | 2 | 3 | 8 | 1 | 0 | 0 | 1 | 1 | 0 | 6 | 6 | 1.000 | 265 | 250 | 1.060 |
| 4 | DMA | Dominica | 0 | 3 | 3 | 2 | 0 | 0 | 0 | 1 | 0 | 2 | 2 | 9 | 0.222 | 231 | 260 | 0.888 |











P-2 Match result

Pool B



Date: 08/07/2022 Match: 10 Spectators: 30

City: Saint John's

Hall: YMCA Sports Complex

Match duration: Start: 09:24 End: 11:01 Total: 1:37

| Teams | Sets | 1 | 2 | 3 | 4 | 5 | Total |
|-------|--------|------|------|------|---|---|-------|
| LCA | 3 | 25 | 26 | 25 | | | 76 |
| DMA | 0 | 21 | 24 | 23 | | | 68 |
| Dur | ation: | 0:27 | 0:33 | 0:31 | | | 1:31 |

Referees: Alex Arndell (AHO) & Vanessa Burke (ANT)

| | LCA - S | Sai | nt | Lu | cia | | | | | | | |
|---------------|---------|-----|----|-------|-----|---|---|------|------|------|----|----|
| | | | L | ine-ເ | ıр | | ı | Poin | ts b | y se | et | |
| No Name | Pos. | 1 | 2 | 3 | 4 | 5 | 1 | 2 | 3 | 4 | 5 | T. |
| 1 Sheldon (C) | ОН | 3 | 4 | 3 | | | 4 | 6 | 5 | | | 15 |
| 2 Lorenzo | MB | | | | | | | | | | | |
| 3 Louis | ОН | | | 6 | | | | | | | | |
| 4 Kirk | S | | | 7 | | | | | 1 | | | 1 |
| 5 Rio | ОН | | | | | | | | | | | |
| 6 Larcher | MB | | | | | | | | | | | |
| 7 Dj Meggz | S | 2 | 3 | 2 | | | 2 | | 1 | | | 3 |
| 8 Roberts (L) | L | L | L | L | | | | | | | | |
| 9 Matlo | OP | 5 | 6 | 5 | | | 1 | 5 | 1 | | | 7 |
| 10 St Jean | MB | 1 | 2 | 1 | | | 6 | 3 | 3 | | | 12 |
| 11 Darnell | MB | 4 | 5 | 4 | | | 4 | | 3 | | | 7 |
| 12 Ferdinand | OP | 6 | 1 | 3 | | | 2 | 2 | 1 | | | 5 |

Coach: Terry Verdant Assistant: Sabbatini Augusto

| T | | | | | | | | | | | | |
|----------------|------|---|----|-------|----|---|---------------|---|---|---|---|----|
| DMA - Dominica | | | | | | | | | | | | |
| | | | Li | ine-ເ | ıр | | Points by set | | | | | |
| No Name | Pos. | 1 | 2 | 3 | 4 | 5 | 1 | 2 | 3 | 4 | 5 | T. |
| 1 Foye | MB | 6 | 1 | | | | 1 | 2 | | | | 3 |
| 2 Florent (C) | ОН | 2 | 3 | 2 | | | 3 | 4 | 6 | | | 13 |
| 4 Sheldon (L) | L | L | L | L | | | | | | | | |
| 5 Daley | S | 1 | 2 | 1 | | | 1 | | 1 | | | 2 |
| 6 Reefe | ОН | 4 | 5 | 4 | | | 4 | 4 | 4 | | | 12 |
| 7 Jose | ОН | | | | | | | | | | | |
| 8 Dominica | OP | 5 | 6 | 5 | | | 1 | 3 | 1 | | | 5 |
| 9 Ethan | MB | 3 | 4 | 3 | | | 2 | 3 | 3 | | | 8 |
| 10 Ramal | MB | | | | | | | | | | | |
| 11 Wayne | OP | | | 6 | | | | | | | | |
| 12 James | S | | | | | | | | | | | |
| | | | | | | | | | | | | |

Coach: Ericson LeBlanc Assistant:

TEAMS AND PLAYERS PERFORMANCES

| Won Points | Total Atts | No Name | Scoring Skills | Won Points | Total Atts | No Name |
|---------------|---------------|------------|-------------------|---------------|---------------|------------|
| 31 | 76 | Total Team | | 32 | 81 | Total Team |
| 11 | 21 | 1 Sheldon | Attack | 11 | 24 | 6 Reefe |
| 6 | 17 | 9 Matlo | Allack | 10 | 23 | 2 Florent |
| 5 | 12 | 10 St Jean | | 6 | 10 | 9 Ethan |
| 10 | 37 | Total Team | | 7 | 36 | Total Team |
| 3 | 14 | 10 St Jean | Block | 2 | 5 | 1 Foye |
| 3 | 10 | 11 Darnell | DIOCK | 2 | 9 | 9 Ethan |
| 2 | 3 | 7 Dj Meggz | | 1 | 4 | 2 Florent |
| 9 | 75 | Total Team | | 4 | 69 | Total Team |
| 4 | 22 | 10 St Jean | Serve | 2 | 16 | 2 Florent |
| 3 | 13 | 1 Sheldon | Serve | 2 | 17 | 5 Daley |
| 1 | 6 | 9 Matlo | | 0 | 7 | 1 Foye |
| 26 | | Total Team | Opp. error | 25 | | Total Team |
| 76 | 188 | Total Team | Total | 68 | 186 | Total Team |
| 15 | 38 | 1 Sheldon | | 13 | 43 | 2 Florent |
| 12 | 48 | 10 St Jean | Best scorers | 12 | 38 | 6 Reefe |
| 7 | 26 | 9 Matlo | Dest scorers | 8 | 27 | 9 Ethan |

■ Starting line-up with position Atts = Attempts ☐Substitute with shirt number

(C) = Captain (L) / L = Libero


mølten

For the real game

MB = Middle blocker OP = Opposite

S = Setter

OH = Outside Hitter







SPOR



P-2 Match result

Pool A



Date: 08/07/2022 Match: 11 Spectators: 40

City: Saint John's

Hall: YMCA Sports Complex

Match duration: Start: 11:39 End: 13:23 Total: 1:44

| Teams | Sets | 1 | 2 | 3 | 4 | 5 | Total |
|-------|------|------|------|------|----|------|-------|
| AGU | 1 | 27 | 16 | 18 | 11 | | 72 |
| SKN | 3 | 25 | 25 | 25 | 25 | | 100 |
| Dur | 0:25 | 0:29 | 0:21 | 0:20 | | 1:35 | |

Referees: Ryan de Jesus (BER) & David Toussaint (DMA)

| AGU - Anguilla | | | | | | | | | | | | |
|----------------|------|---|----|------|----|---|---------------|---|---|---|---|----|
| | | | Li | ne-ເ | лр | | Points by set | | | | | |
| No Name | Pos. | 1 | 2 | 3 | 4 | 5 | 1 | 2 | 3 | 4 | 5 | T. |
| 2 Hamilton | ОН | | | | | | | | | | | |
| 3 Gumbs | ОН | 1 | 1 | 1 | | | 1 | | 1 | | | 2 |
| 4 Samuel (C) | ОН | 4 | 4 | 4 | | | 8 | 3 | 2 | | | 13 |
| 5 Anguilla | MB | 2 | 2 | 2 | 2 | | 6 | | 3 | 1 | | 10 |
| 6 Frank | MB | 3 | | | 4 | | | | | 2 | | 2 |
| 8 Smith | OP | | 17 | 17 | 6 | | | | | | | |
| 9 Vanterpool | S | | | | 6 | | | | | | | |
| 10 Sasso | MB | 5 | 5 | 5 | 5 | | | 1 | | 1 | | 2 |
| 11 Proctor | ОН | | 4 | 4 | 17 | | | 1 | | | | 1 |
| 12 Richardson | S | 3 | 3 | 3 | 3 | | | 2 | | | | 2 |
| 13 Jones (L) | L | L | L | L | L | | | | | | | |
| 17 Fleming | OP | 6 | 6 | 6 | 1 | | | 1 | | | | 1 |

Coach: Jason Liburd Assistant: Leveret Rikiesha

| | | Line-up | | | | | e-up Points by set | | | | | | |
|------------------|------|---------|---|---|----|---|--------------------|---|---|---|---|----|--|
| No Name | Pos. | 1 | 2 | 3 | 4 | 5 | 1 | 2 | 3 | 4 | 5 | т. | |
| 1 Adams (L) | S | | | | | | | | | | | | |
| 2 Nage | ОН | 6 | 5 | 6 | 5 | | 4 | 1 | 2 | 3 | | 10 | |
| 3 Clerique | OP | | | 6 | 6 | | | | | | | | |
| 4 Zendai | ОН | 3 | 2 | 3 | 2 | | 4 | 4 | 8 | 6 | | 22 | |
| 5 Sebastian | MB | 1 | 6 | 1 | 6 | | 1 | 1 | 1 | 3 | | 6 | |
| 6 Belle | OP | 5 | 4 | 5 | 4 | | 6 | 7 | 5 | 3 | | 21 | |
| 7 MORTON | S | | | 5 | 9 | | | | | 1 | | 1 | |
| 8 Chiverton | MB | | | | 10 | | | | | | | | |
| 9 James (C) | S | 2 | 1 | 2 | 1 | | 1 | | | | | 1 | |
| 10 Browne | MB | 4 | 3 | 4 | 3 | | 2 | 1 | 1 | | | 4 | |
| 11 Southwell (L) | L | L | L | L | L | | | | | | | | |

Coach: Richard Swan Assistant:

TEAMS AND PLAYERS PERFORMANCES

| Won Points | Total Atts | No Name | Scoring Skills | Won Points | Total Atts | No Name |
|---------------|---------------|---------------|-------------------|---------------|---------------|-------------|
| 24 | 102 | Total Team | | 53 | 96 | Total Team |
| 11 | 39 | 4 Samuel | Attack | 20 | 41 | 4 Zendai |
| 6 | 11 | 5 Anguilla | Allack | 17 | 28 | 6 Belle |
| 2 | 10 | 6 Frank | | 8 | 11 | 2 Nage |
| 4 | 41 | Total Team | | 5 | 39 | Total Team |
| 2 | 12 | 5 Anguilla | Block | 2 | 14 | 10 Browne |
| 1 | 3 | 3 Gumbs | DIOCK | 1 | 6 | 2 Nage |
| 1 | 10 | 12 Richardson | | 1 | 8 | 5 Sebastian |
| 5 | 72 | Total Team | | 7 | 99 | Total Team |
| 2 | 14 | 4 Samuel | Serve | 3 | 18 | 6 Belle |
| 2 | 12 | 5 Anguilla | Serve | 2 | 21 | 4 Zendai |
| 1 | 4 | 11 Proctor | | 1 | 14 | 2 Nage |
| 39 | | Total Team | Opp. error | 35 | | Total Team |
| 72 | 215 | Total Team | Total | 100 | 234 | Total Team |
| 13 | 54 | 4 Samuel | | 22 | 65 | 4 Zendai |
| 10 | 35 | 5 Anguilla | Best scorers | 21 | 52 | 6 Belle |
| 2 | 21 | 3 Gumbs | | 10 | 31 | 2 Nage |

■ Starting line-up with position Atts = Attempts

(C) = Captain

MB = Middle blocker

S = Setter

☐Substitute with shirt number Opp. = Opponent

(L)/L = Libero

OP = Opposite











P-2 Match result

Pool A



City: Saint John's

Hall: YMCA Sports Complex

Match duration: Start: 14:06 End: 15:20 Total: 1:14

| Teams | | Sets | 1 | 2 | 3 | 4 | 5 | Total |
|-------|-----------|------|------|------|------|---|---|-------|
| BER | | 0 | 20 | 22 | 17 | | | 59 |
| GRN | | 3 | 25 | 25 | 25 | | | 75 |
| | Duration: | | 0:20 | 0:29 | 0:19 | | | 1:08 |

Referees: Chesley Augustine (SXM) & Rawle, Emroy Lee (ANT)

| BER - Bermuda | | | | | | | | | | | | |
|-----------------|------|---|----|------|----|---|---------------|---|---|---|---|----|
| | | | Li | ne-u | ıp | | Points by set | | | | | |
| No Name | Pos. | 1 | 2 | 3 | 4 | 5 | 1 | 2 | 3 | 4 | 5 | Τ. |
| 1 Malpas | S | | | | | | | | | | | |
| 2 Ferriera (L) | L | L | L | L | | | | | | | | |
| 3 Roberts (L) | L | | | | | | | | | | | |
| 4 Davies | ОН | 5 | 5 | 5 | | | 4 | 2 | 3 | | | 9 |
| 5 Hurdle | OP | 6 | 6 | 4 | | | 5 | 1 | 4 | | | 10 |
| 7 Woods | MB | 3 | 3 | 3 | | | 1 | 3 | 3 | | | 7 |
| 10 Hamilton (C) | ОН | 2 | 2 | 2 | | | 1 | 3 | 1 | | | 5 |
| 11 Siese | MB | 4 | 4 | 6 | | | 3 | 1 | | | | 4 |
| 13 Sousa | S | 1 | 1 | 1 | | | | | 1 | | | 1 |
| 15 Sakata | ОН | | 4 | | | | | 1 | | | | 1 |
| 16 Saraiva | MB | | | | | | | | | | | |
| 10 Caraiva | WID | | | | | | | | | | | |

| Assistant: | Stoddard Chad |
|------------|----------------|
| Coach: | Robert Saraiva |

| GRN - Grenada | | | | | | | | | | | | |
|---------------|------|---------|---|---|---|---|---|------|------|------|---|----|
| | | Line-up | | | | | | Poin | ts b | y se | t | |
| No Name | Pos. | 1 | 2 | 3 | 4 | 5 | 1 | 2 | 3 | 4 | 5 | т. |
| 1 Nelson | S | 2 | 1 | 1 | | | 3 | 2 | | | | 5 |
| 2 Noel | S | | | | | | | | | | | |
| 3 John | ОН | 3 | 2 | | | | 3 | 1 | | | | 4 |
| 4 Andrews | OP | | | | | | | | | | | |
| 5 Gludd (L) | L | L | L | L | | | | | | | | |
| 6 Phillip | MB | 1 | 6 | 6 | | | 1 | | 3 | | | 4 |
| 7 Roberts | OP | | | | | | | | | | | |
| 8 John | MB | 5 | 4 | 4 | | | 1 | 1 | 4 | | | 6 |
| 9 Oxford (C) | MB | 4 | 3 | 3 | | | 5 | 4 | 2 | | | 11 |
| 10 Noel | ОН | 3 | 3 | 2 | | | 1 | 2 | 6 | | | 9 |
| 11 Walcott | OP | 6 | 5 | 5 | | | 1 | 1 | 1 | | | 3 |
| 12 Collins | ОН | | | | | | | | | | | |

Coach: Raphael Brathwaite
Assistant: Jeremiah Solomon

TEAMS AND PLAYERS PERFORMANCES

| Won Points | Total Atts | No Name | Scoring Skills | Won Points | Total Atts | No Name |
|---------------|---------------|-------------|-------------------|---------------|---------------|------------|
| 23 | 63 | Total Team | | 28 | 60 | Total Team |
| 8 | 17 | 5 Hurdle | Attack | 9 | 11 | 9 Oxford |
| 7 | 12 | 4 Davies | Attack | 8 | 13 | 10 Noel |
| 5 | 15 | 10 Hamilton | | 4 | 7 | 8 John |
| 7 | 27 | Total Team | | 5 | 22 | Total Team |
| 4 | 8 | 7 Woods | Block | 2 | 6 | 1 Nelson |
| 1 | 4 | 4 Davies | Block | 1 | 1 | 3 John |
| 1 | 7 | 5 Hurdle | | 1 | 4 | 6 Phillip |
| 7 | 61 | Total Team | | 9 | 72 | Total Team |
| 2 | 14 | 7 Woods | Comro | 3 | 14 | 1 Nelson |
| 2 | 11 | 11 Siese | Serve | 2 | 10 | 8 John |
| 1 | 7 | 4 Davies | | 1 | 7 | 3 John |
| 22 | | Total Team | Opp. error | 33 | | Total Team |
| 59 | 151 | Total Team | Total | 75 | 154 | Total Team |
| 10 | 32 | 5 Hurdle | | 11 | 30 | 9 Oxford |
| 9 | 23 | 4 Davies | Best scorers | 9 | 19 | 10 Noel |
| 7 | 28 | 7 Woods | Dest scorers | 6 | 19 | 8 John |

■ Starting line-up with position Atts = Attempts

(C) = Captain

MB = Middle blocker

S = Setter

☐Substitute with shirt number Opp. = Opponent

(L)/L = Libero

OP = Opposite











P-2 Match result

Pool B



Date: 08/07/2022 Match: 13 Spectators: 60

City: Saint John's

Hall: YMCA Sports Complex

Match duration: Start: 17:05 End: 19:07 Total: 2:02

| Teams | Sets | 1 | 2 | 3 | 4 | 5 | Total |
|-------|-----------|----|------|------|------|---|-------|
| LCA | 3 | 25 | 25 | 28 | 25 | | 103 |
| SXM | 1 | 20 | 18 | 30 | 17 | | 85 |
| Du | Duration: | | 0:25 | 0:37 | 0:26 | | 1:53 |

Referees: Daniel Duane (VIN) & Vanessa Burke (ANT)

| LCA - Saint Lucia | | | | | | | | | | | | |
|-------------------|------|---|----|------|----|---|---|---|---|---|---|----|
| | | | L | ine- | ир | | F | t | | | | |
| No Name | Pos. | 1 | 2 | 3 | 4 | 5 | 1 | 2 | 3 | 4 | 5 | T. |
| 1 Sheldon (C) | ОН | 3 | 4 | 3 | 4 | | 7 | 7 | 3 | 1 | | 18 |
| 2 Lorenzo | MB | | | | | | | | | | | |
| 3 Louis | ОН | | | | | | | | | | | |
| 4 Kirk | S | | | 7 | 3 | | | | | | | |
| 5 Rio | ОН | | | | | | | | | | | |
| 6 Larcher | MB | | 10 | | | | | 1 | | | | 1 |
| 7 Dj Meggz | S | 2 | 3 | 2 | | | | | 1 | | | 1 |
| 8 Roberts (L) | L | L | L | L | L | | | | | | | |
| 9 Matlo | OP | 5 | 6 | 5 | 6 | | 1 | 1 | 2 | 2 | | 6 |
| 10 St Jean | MB | 1 | 2 | 1 | 2 | | 2 | 3 | 5 | 6 | | 16 |
| 11 Darnell | MB | 4 | 5 | 4 | 5 | | 3 | 2 | 3 | 2 | | 10 |
| 12 Ferdinand | OP | 6 | 1 | 6 | 1 | | 2 | 3 | 6 | 2 | | 13 |

Coach: Terry Verdant Assistant: Sabbatini Augusto

| SXM - Dutch Saint Maarten | | | | | | | | | | | | | |
|---------------------------|------|----|----|------|----|---|---|------|------|------|---|----|--|
| | | | Li | ne-u | ıр | | ı | Poin | ts b | y se | t | | |
| No Name | Pos. | 1 | 2 | 3 | 4 | 5 | 1 | 2 | 3 | 4 | 5 | т. | |
| 1 Henrietta | S | 11 | 1 | 11 | 1 | | | | | 1 | | 1 | |
| 2 Valies | OP | 5 | 4 | 5 | 4 | | 3 | 5 | 5 | | | 13 | |
| 3 Daron | MB | 1 | 6 | 1 | 6 | | 1 | | 3 | 2 | | 6 | |
| 5 MARSHALL | ОН | | | 3 | 3 | | | | | | | | |
| 6 Augustine | ОН | | | 3 | 2 | | | | 5 | 1 | | 6 | |
| 7 Rajheem | ОН | 6 | 5 | 6 | 5 | | 3 | 5 | 5 | 4 | | 17 | |
| 8 Jeffers (C) | ОН | 3 | 2 | 10 | 6 | | 2 | 1 | | 3 | | 6 | |
| 9 Ecko (L) | L | L | L | L | L | | | | | | | | |
| 10 Gumbs | MB | 4 | 3 | 4 | 3 | | 1 | 3 | 1 | 2 | | 7 | |
| 11 Xav | S | 2 | 1 | 2 | 1 | | | | | | | | |
| | | | | | | | | | | | | | |
| | | | | | | | | | | | | | |

Coach: CLAYTON HOLIDAY Assistant: JACOBS RAYMOND

TEAMS AND PLAYERS PERFORMANCES

| Won Points | Total Atts | No Name | Scoring Skills | Won Points | Total Atts | No Name |
|---------------|---------------|--------------|-------------------|---------------|---------------|-------------|
| 50 | 118 | Total Team | | 43 | 122 | Total Team |
| 16 | 28 | 1 Sheldon | Attack | 16 | 31 | 7 Rajheem |
| 12 | 25 | 12 Ferdinand | Attack | 10 | 37 | 2 Valies |
| 10 | 23 | 10 St Jean | | 5 | 11 | 6 Augustine |
| 8 | 45 | Total Team | | 8 | 54 | Total Team |
| 3 | 14 | 10 St Jean | Block | 3 | 11 | 10 Gumbs |
| 2 | 10 | 11 Darnell | DIOCK | 2 | 7 | 2 Valies |
| 1 | 7 | 1 Sheldon | | 1 | 9 | 3 Daron |
| 7 | 102 | Total Team | | 5 | 86 | Total Team |
| 3 | 23 | 10 St Jean | Serve | 2 | 16 | 10 Gumbs |
| 2 | 22 | 9 Matlo | Serve | 1 | 18 | 2 Valies |
| 1 | 18 | 1 Sheldon | | 1 | 11 | 3 Daron |
| 38 | | Total Team | Opp. error | 29 | | Total Team |
| 103 | 265 | Total Team | Total | 85 | 262 | Total Team |
| 18 | 53 | 1 Sheldon | | 17 | 48 | 7 Rajheem |
| 16 | 60 | 10 St Jean | Best scorers | 13 | 62 | 2 Valies |
| 13 | 39 | 12 Ferdinand | | 7 | 38 | 10 Gumbs |

■ Starting line-up with position Atts = Attempts

(C) = Captain

MB = Middle blocker

S = Setter

☐Substitute with shirt number Opp. = Opponent

(L)/L = Libero

OP = Opposite











P-2 Match result

Pool A



City: Saint John's

Hall: YMCA Sports Complex

Match duration: Start: 19:43 End: 20:49 Total: 1:06

| Teams | | Sets | 1 | 2 | 3 | 4 | 5 | Total |
|-------|-----------|------|----|------|------|---|---|-------|
| SKN | | 0 | 21 | 12 | 14 | | | 47 |
| BER | | 3 | 25 | 25 | 25 | | | 75 |
| | Duration: | | | 0:20 | 0:20 | | | 1:00 |

Referees: Samuel Alister Benjamin (ANT) & Esron Gittens (ANT)

| S | KN - Sain | t K | itts | s & | Ne | evi | S | | | | | |
|------------------|-----------|-----|------|------|----|-----|---|------|------|------|---|----|
| | | | Li | ne-ເ | ıр | | ı | Poin | ts b | y se | ŧ | |
| No Name | Pos. | 1 | 2 | 3 | 4 | 5 | 1 | 2 | 3 | 4 | 5 | T. |
| 1 Adams (L) | S | | L | | | | | | | | | |
| 2 Nage | ОН | 6 | 5 | 6 | | | 5 | | 1 | | | 6 |
| 3 Clerique | OP | | | 4 | | | | | 2 | | | 2 |
| 4 Zendai | ОН | 3 | 2 | 3 | | | 2 | 1 | 1 | | | 4 |
| 5 Sebastian | MB | 1 | 6 | | | | 1 | | | | | 1 |
| 6 Belle | OP | 5 | 4 | 5 | | | 3 | 4 | 4 | | | 11 |
| 7 MORTON | S | | 9 | 2 | | | | 2 | 1 | | | 3 |
| 8 Chiverton | MB | | 5 | 1 | | | | | | | | |
| 9 James (C) | S | 2 | 1 | | | | 1 | | | | | 1 |
| 10 Browne | MB | 4 | 3 | | | | 2 | | | | | 2 |
| 11 Southwell (L) | L | L | L | L | | | | | | | | |

Coach: Richard Swan

Assistant:

| BER - Bermuda | | | | | | | | | | | | | |
|-----------------|------|---|----|------|----|---|---|------|------|------|---|----|--|
| | | | Li | ne-ı | ıp | | ı | Poin | ts b | y se | t | | |
| No Name | Pos. | 1 | 2 | 3 | 4 | 5 | 1 | 2 | 3 | 4 | 5 | T. | |
| 1 Malpas | S | | 4 | | | | | | | | | | |
| 2 Ferriera (L) | L | L | L | L | | | | | | | | | |
| 3 Roberts (L) | L | | | | | | | | | | | | |
| 4 Davies | ОН | 5 | 6 | 5 | | | | | | | | | |
| 5 Hurdle | OP | 4 | 5 | 4 | | | 5 | 5 | 4 | | | 14 | |
| 7 Woods | MB | 3 | 4 | 3 | | | 5 | 5 | 4 | | | 14 | |
| 10 Hamilton (C) | ОН | 2 | 3 | 2 | | | 4 | 4 | 1 | | | 9 | |
| 11 Siese | MB | 6 | 1 | 6 | | | 2 | 1 | 1 | | | 4 | |
| 13 Sousa | S | 1 | 2 | 1 | | | 1 | | 2 | | | 3 | |
| 15 Sakata | ОН | | | | | | | | | | | | |
| 16 Saraiva | MB | | | 4 | | | | | | | | | |

Coach: Robert Saraiva
Assistant: Stoddard Chad

TEAMS AND PLAYERS PERFORMANCES

| Won Points | Total Atts | No Name | Scoring Skills | Won Points | Total Atts | No Name |
|---------------|---------------|------------|-------------------|---------------|---------------|-------------|
| 19 | 73 | Total Team | | 23 | 65 | Total Team |
| 8 | 20 | 6 Belle | Attack | 10 | 28 | 5 Hurdle |
| 4 | 13 | 2 Nage | Allack | 7 | 13 | 7 Woods |
| 4 | 22 | 4 Zendai | | 5 | 10 | 10 Hamilton |
| 7 | 25 | Total Team | | 11 | 30 | Total Team |
| 2 | 7 | 2 Nage | Block | 3 | 8 | 5 Hurdle |
| 2 | 7 | 10 Browne | DIOCK | 3 | 6 | 7 Woods |
| 1 | 2 | 3 Clerique | | 2 | 5 | 10 Hamilton |
| 4 | 48 | Total Team | | 10 | 74 | Total Team |
| 2 | 8 | 6 Belle | Serve | 4 | 15 | 7 Woods |
| 1 | 5 | 7 MORTON | Serve | 2 | 13 | 10 Hamilton |
| 1 | 7 | 9 James | | 2 | 15 | 13 Sousa |
| 17 | | Total Team | Opp. error | 31 | | Total Team |
| 47 | 146 | Total Team | Total | 75 | 169 | Total Team |
| 11 | 30 | 6 Belle | | 14 | 47 | 5 Hurdle |
| 6 | 28 | 2 Nage | Best scorers | 14 | 34 | 7 Woods |
| 4 | 31 | 4 Zendai | 2001 0001013 | 9 | 28 | 10 Hamilton |

■ Starting line-up with position Atts = Attempts

(C) = Captain

MB = Middle blocker

S = Setter

□Substitute with shirt number Opp. = Opponent

(L)/L = Libero

OP = Opposite











P-2 Match result

Pool A



Date: 08/07/2022 Match: 15 Spectators: 110

City: Saint John's

Hall: YMCA Sports Complex

Match duration: Start: 21:35 End: 22:55 Total: 1:20

| Teams | Sets | 1 | 2 | 3 | 4 | 5 | Total |
|-------|--------|------|------|------|---|---|-------|
| GRN | 0 | 21 | 18 | 21 | | | 60 |
| ANT | 3 | 25 | 25 | 25 | | | 75 |
| Dur | ation: | 0:21 | 0:27 | 0:26 | | | 1:14 |

Referees: David Toussaint (DMA) & Ryan de Jesus (BER)

| | | | Li | ne-u | ıp | | F | oin | ts b | y se | t | |
|--------------|------|----|----|------|----|---|---|-----|------|------|---|----|
| No Name | Pos. | 1 | 2 | 3 | 4 | 5 | 1 | 2 | 3 | 4 | 5 | T. |
| 1 Nelson | S | 2 | 1 | 2 | | | | | 2 | | | 2 |
| 2 Noel | S | | 1 | | | | | 1 | | | | 1 |
| 3 John | ОН | | | 3 | | | | | | | | |
| 4 Andrews | OP | 10 | 8 | 5 | | | | | 2 | | | 2 |
| 5 Gludd (L) | L | L | L | L | | | | | | | | |
| 6 Phillip | MB | 6 | 5 | 1 | | | 2 | 1 | | | | 3 |
| 7 Roberts | OP | | | | | | | | | | | |
| 8 John | MB | 4 | 4 | | | | 2 | 3 | | | | 5 |
| 9 Oxford (C) | MB | 3 | 2 | 4 | | | 5 | 5 | 5 | | | 15 |
| 10 Noel | ОН | 1 | 6 | 11 | | | 4 | 3 | | | | 7 |
| 11 Walcott | OP | 5 | 3 | 6 | | | 1 | 1 | 3 | | | 5 |
| 12 Collins | ОН | | 11 | 4 | | | | | | | | |

Coach: Raphael Brathwaite Assistant: Jeremiah Solomon

| ANT - Antigua & Barbuda | | | | | | | | | | | | |
|-------------------------|------|---|----|-----------------------|---|---|---|---|---|---|---|----|
| | | | Li | Line-up Points by set | | | | | | | ŧ | |
| No Name | Pos. | 1 | 2 | 3 | 4 | 5 | 1 | 2 | 3 | 4 | 5 | T. |
| 1 Anthony | S | | | | | | | | | | | |
| 2 Michael (L) | L | L | L | L | | | | | | | | |
| 3 Bonnie | MB | 6 | 1 | 6 | | | 1 | 1 | | | | 2 |
| 4 Yash | OP | 7 | 7 | 7 | | | | 1 | 1 | | | 2 |
| 5 Rouse | S | | | | | | | | | | | |
| 6 Adrian (C) | OP | 4 | 5 | 4 | | | 6 | 4 | 7 | | | 17 |
| 7 Cairon | MB | 5 | 6 | 5 | | | 1 | | 1 | | | 2 |
| 8 Itiro | MB | 3 | 4 | 3 | | | 2 | | 1 | | | 3 |
| 9 James | ОН | 2 | 3 | 2 | | | 3 | 7 | 4 | | | 14 |
| 10 Brendan | ОН | | | | | | | | | | | |
| 11 Joseph | S | 1 | 2 | 1 | | | | 1 | | | | 1 |
| 12 Cabral | ОН | | | | | | | | | | | |
| 13 Valcin | OP | | | | | | | | | | | |

Coach: Fitzroy Benjamin Assistant: Simon Rosemarie

TEAMS AND PLAYERS PERFORMANCES

| ne |
|-----|
| am |
| an |
| nes |
| on |
| am |
| an |
| nie |
| h |
| am |
| h |
| |
| nes |
| am |
| am |
| an |
| nes |
| |
| |

■ Starting line-up with position Atts = Attempts

(C) = Captain

MB = Middle blocker

S = Setter

☐Substitute with shirt number Opp. = Opponent

(L)/L = Libero

OP = Opposite











P-2 Match result

Pool A



City: Saint John's

Hall: YMCA Sports Complex

Match duration: Start: 09:32 End: 11:05 Total: 1:33

| Teams | | Sets | 1 | 2 | 3 | 4 | 5 | Total |
|-------|------|--------|------|------|------|------|---|-------|
| ANT | | 3 | 22 | 25 | 25 | 25 | | 97 |
| SKN | | 1 | 25 | 11 | 20 | 11 | | 67 |
| | Dura | ation: | 0:23 | 0:17 | 0:24 | 0:20 | | 1:24 |

SKN - Saint Kitts & Nevis

Referees: Daniel Duane (VIN) & Chesley Augustine (SXM)

| ANT - Antigua & Barbuda | | | | | | | | | | | | |
|-------------------------|---------------|---|----|------|----|---|---|------|-------|------|---|----|
| | | | Li | ine- | ир | | F | Poir | its b | y se | t | |
| No Name | Pos. | 1 | 2 | 3 | 4 | 5 | 1 | 2 | 3 | 4 | 5 | Τ. |
| 1 Anthony | S | | | | | | | | | | | |
| 2 Michael (L) | L | L | L | L | L | | | | | | | |
| 3 Bonnie | MB | 1 | 6 | 1 | 6 | | 2 | 2 | 2 | 1 | | 7 |
| 4 Yash | OP | 7 | 7 | 6 | 5 | | | | 2 | 1 | | 3 |
| 5 Rouse | S | | | | 11 | | | | | | | |
| 6 Adrian (C) | OP | 5 | 4 | 5 | 4 | | 4 | 4 | 10 | 5 | | 23 |
| 7 Cairon | MB | 6 | 5 | | | | 2 | 3 | | | | 5 |
| 8 Itiro | MB | 4 | 3 | 4 | 3 | | | 2 | | 1 | | 3 |
| 9 James | OH | 3 | 2 | 3 | 2 | | 3 | 2 | 3 | 3 | | 11 |
| 10 Brendan | OH | | | | 9 | | | | | | | |
| 11 Joseph | S | 2 | 1 | 2 | 1 | | 1 | 2 | | 2 | | 5 |
| 12 Cabral | OH | | | | 8 | | | | | | | |
| 13 Valcin | OP | | | | 6 | | | | | | | |
| Cooch: Eif | zrov Ponjemin | | | | | | | | | | | - |

| | | | | Li | ne-ı | лb | | F | oin | ts b | y se | t | |
|----|---------------|------|---|----|------|----|---|----|-----|------|------|---|----|
| No | Name | Pos. | 1 | 2 | 3 | 4 | 5 | 1 | 2 | 3 | 4 | 5 | T. |
| 1 | Adams (L) | S | | L | L | | | | | | | | |
| 2 | Nage | ОН | 5 | 6 | 5 | | | 10 | 1 | 1 | | | 12 |
| 3 | Clerique | OP | 3 | 4 | 3 | 4 | | | 1 | | | | 1 |
| 4 | Zendai | ОН | 2 | 3 | 2 | 3 | | 3 | | 3 | 1 | | 7 |
| 5 | Sebastian | MB | 6 | 1 | 6 | 1 | | 2 | 1 | | | | 3 |
| 6 | Belle | OP | 4 | 5 | 4 | 5 | | 2 | 1 | 4 | 4 | | 11 |
| 7 | MORTON | S | | | 2 | 6 | | | | 1 | | | 1 |
| 8 | Chiverton | MB | | | | 5 | | | | | | | |
| 9 | James (C) | S | 1 | 2 | 1 | 2 | | | 1 | 3 | 1 | | 5 |
| 10 | Browne | MB | | | | | | | | | | | |
| 11 | Southwell (L) | L | L | L | L | L | | | | | | | |
| | | | | | | | | | | | | | |
| | | | | | | | | | | | | | |

Coach: Fitzroy Benjamin **Assistant:** Simon Rosemarie

Coach: Richard Swan Assistant:

TEAMS AND PLAYERS PERFORMANCES

| Won Points | Total Atts | No Name | Scoring Skills | Won Points | Total Atts | No Name |
|---------------|---------------|------------|-------------------|---------------|---------------|------------|
| 39 | 66 | Total Team | | 25 | 80 | Total Team |
| 16 | 26 | 6 Adrian | Attack | 11 | 29 | 6 Belle |
| 8 | 13 | 9 James | Attack | 5 | 20 | 4 Zendai |
| 5 | 6 | 3 Bonnie | | 4 | 15 | 2 Nage |
| 11 | 42 | Total Team | | 4 | 28 | Total Team |
| 3 | 9 | 6 Adrian | Block | 1 | 4 | 2 Nage |
| 2 | 12 | 3 Bonnie | BIOCK | 1 | 7 | 3 Clerique |
| 2 | 5 | 4 Yash | | 1 | 4 | 4 Zendai |
| 7 | 96 | Total Team | | 11 | 68 | Total Team |
| 4 | 15 | 6 Adrian | Serve | 7 | 11 | 2 Nage |
| 2 | 17 | 9 James | Serve | 3 | 14 | 9 James |
| 1 | 7 | 7 Cairon | | 1 | 14 | 4 Zendai |
| 40 | | Total Team | Opp. error | 27 | | Total Team |
| 97 | 204 | Total Team | Total | 67 | 176 | Total Team |
| 23 | 50 | 6 Adrian | | 12 | 30 | 2 Nage |
| 11 | 33 | 9 James | Best scorers | 11 | 43 | 6 Belle |
| 7 | 24 | 3 Bonnie | | 7 | 38 | 4 Zendai |

■ Starting line-up with position Atts = Attempts □ Substitute with shirt number Opp. = Opponent

(C) = Captain (L) / L = Libero MB = Middle blocker

S = Setter

OP = Opposite











P-5 Players ranking by skills







All matches



Best Scorers

| Rk | No | Name | Pos. | Team | Attack | Block | Serve | Total |
|-------|----|---------------------------|------|------|--------|-------|-------|-------|
| 1 | 6 | Constant Adrian | OP | ANT | 55 | 14 | 7 | 76 |
| 2 | 9 | James Jamarie | OH | ANT | 41 | 4 | 9 | 54 |
| 3 | 6 | Belle Aziel | OP | SKN | 43 | 3 | 6 | 52 |
| 4 | 4 | Samuel Calvin | OH | AGU | 35 | 6 | 10 | 51 |
| 5 | 9 | Oxford Darron Christopher | MB | GRN | 32 | 7 | 7 | 46 |
| 6 | 10 | Hamilton Kyle | OH | BER | 37 | 3 | 4 | 44 |
| 7 | 2 | Valies Riegmar | OP | SXM | 26 | 7 | 10 | 43 |
| 8 | 7 | Woods Eron | MB | BER | 22 | 10 | 9 | 41 |
| 9 | 5 | Hurdle Tyler | OP | BER | 27 | 9 | 4 | 40 |
| 10 | 2 | Florent Yahn | OH | DMA | 23 | 4 | 11 | 38 |
| 11 | 4 | Richards Zendai | OH | SKN | 32 | 1 | 3 | 36 |
| 12 | 1 | Descartes Sheldon | OH | LCA | 27 | 2 | 4 | 33 |
| 13 | 4 | Davies Ryan | OH | BER | 26 | 2 | 2 | 30 |
| | 9 | Boland Ethan | MB | DMA | 20 | 8 | 2 | 30 |
| | 7 | Meulens Rajheem | OH | SXM | 27 | 2 | 1 | 30 |
| | 10 | Franklyn Ronaldo | OP | VIN | 24 | 1 | 5 | 30 |
| 17 | 2 | Hendrickson Nage | OH | SKN | 16 | 4 | 9 | 29 |
| 18 | 10 | St Jean Tevin | MB | LCA | 15 | 6 | 7 | 28 |
| 19 | 8 | Jeffers Leonardo | OH | SXM | 19 | 0 | 7 | 26 |
| 20 | 6 | Reefe keaun | OH | DMA | 22 | 2 | 1 | 25 |
| | 11 | Walcott Dwane | OP | GRN | 21 | 2 | 2 | 25 |
| 22 | 7 | Davis Cairon | MB | ANT | 16 | 3 | 4 | 23 |
| | 10 | Noel Jeavin | OH | GRN | 18 | 0 | 5 | 23 |
| 24 | 11 | Siese Tyler | MB | BER | 12 | 3 | 7 | 22 |
| | 8 | John Nikel | MB | GRN | 15 | 2 | 5 | 22 |
| | 10 | Gumbs Jagdeo | MB | SXM | 12 | 6 | 4 | 22 |
| 27 | 8 | Vidal Deon | OP | DMA | 19 | 1 | 1 | 21 |
| | 6 | Phillip Jerron | MB | GRN | 17 | 3 | 1 | 21 |
| 29 | 3 | Bonnie Dwight | MB | ANT | 11 | 7 | 1 | 19 |
| 30 | 5 | Fredericks Da'Qwan | MB | AGU | 12 | 4 | 2 | 18 |
| | 12 | Ferdinand Anfernee | OP | LCA | 16 | 2 | 0 | 18 |
| | 6 | Franklyn Asmond | OH | VIN | 15 | 1 | 2 | 18 |
| 33 | 8 | Jenkins Itiro | MB | ANT | 9 | 4 | 4 | 17 |
| | 11 | Eudoxie Darnel | MB | LCA | 11 | 5 | 1 | 17 |
| 35 | 3 | Brison Daron | MB | SXM | 9 | 4 | 2 | 15 |
| 36 | 1 | Foye Faywani | MB | DMA | 6 | 7 | 1 | 14 |
| | 1 | Nelson Isaac | S | GRN | 3 | 4 | 7 | 14 |
| 38 | 9 | Faulkner Augustin | OP | LCA | 9 | 1 | 3 | 13 |
| | 12 | Delpesche Shadron | MB | VIN | 8 | 4 | 1 | 13 |
| 40 | 3 | John Antonio | ОН | GRN | 6 | 2 | 4 | 12 |
| | 6 | Augustine Allinton | OH | SXM | 9 | 2 | 1 | 12 |
| 42 | 6 | Frank ALdus | MB | AGU | 8 | 2 | 0 | 10 |
| | 11 | Joseph Olsen | S | ANT | 4 | 4 | 2 | 10 |
| | 5 | Sebastian Jayden | MB | SKN | 8 | 2 | 0 | 10 |
| | 9 | Matthew James | S | SKN | 3 | 0 | 7 | 10 |
| 46 | 17 | Fleming Antoine | OP | AGU | 3 | 3 | 2 | 8 |
| | | Sousa Brandon | S | BER | 2 | 2 | 4 | 8 |
| | | Browne Everson | MB | SKN | 1 | 5 | 2 | 8 |
| 49 | | Auguiste Yashid | OP | ANT | 3 | 3 | 1 | 7 |
| | | Jahmal Small | S | VIN | 4 | 2 | 1 | 7 |
| Total | | ırnament | • | • | 909 | 204 | 209 | 1,322 |











P-5 Players ranking by skills All matches





Best Attackers

Limit: 15.00%

| Rk | No | Name | Pos. | Team | Attacks | Faults | Shots | Total Attempts | Succ. |
|------|-------|---------------------------|------|------|---------|--------|-------|-------------------|-------|
| 1 | 9 | James Jamarie | OH | ANT | 41 | 10 | 16 | 67 | 61.19 |
| 2 | 9 | Oxford Darron Christopher | MB | GRN | 32 | 8 | 18 | 58 | 55.17 |
| 3 | 1 | Descartes Sheldon | OH | LCA | 27 | 5 | 17 | 49 | 55.10 |
| 4 | 6 | Constant Adrian | OP | ANT | 55 | 14 | 45 | 114 | 48.25 |
| 5 | 2 | Florent Yahn | OH | DMA | 23 | 7 | 20 | 50 | 46.00 |
| 6 | 6 | Belle Aziel | OP | SKN | 43 | 17 | 39 | 99 | 43.43 |
| 7 | 10 | St Jean Tevin | MB | LCA | 15 | 7 | 13 | 35 | 42.86 |
| 8 | 10 | Hamilton Kyle | OH | BER | 37 | 16 | 35 | 88 | 42.05 |
| 9 | 12 | Ferdinand Anfernee | OP | LCA | 16 | 12 | 11 | 39 | 41.03 |
| 10 | 7 | Woods Eron | MB | BER | 22 | 11 | 22 | 55 | 40.00 |
| Tota | l tοι | ırnament | | | 909 | 514 | 1,080 | 2,503 | 36.32 |



Best Blockers

| Rk | No | Name | Pos. | Team | Kill Blocks | Faults | Rebounds | Total Attempts | Avg. by set |
|------|-------|---------------------------|------|------|----------------|--------|----------|-------------------|----------------|
| 1 | 6 | Constant Adrian | OP | ANT | 14 | 14 | 7 | 35 | 0.93 |
| 2 | 10 | St Jean Tevin | MB | LCA | 6 | 13 | 9 | 28 | 0.86 |
| 3 | 9 | Boland Ethan | MB | DMA | 8 | 12 | 14 | 34 | 0.73 |
| 4 | 7 | Woods Eron | MB | BER | 10 | 4 | 11 | 25 | 0.71 |
| | 11 | Eudoxie Darnel | MB | LCA | 5 | 9 | 6 | 20 | 0.71 |
| 6 | 5 | Hurdle Tyler | OP | BER | 9 | 7 | 12 | 28 | 0.64 |
| 7 | 1 | Foye Faywani | MB | DMA | 7 | 6 | 6 | 19 | 0.64 |
| 8 | 9 | Oxford Darron Christopher | MB | GRN | 7 | 7 | 13 | 27 | 0.58 |
| 9 | 12 | Delpesche Shadron | MB | VIN | 4 | 7 | 9 | 20 | 0.57 |
| 10 | 2 | Valies Riegmar | OP | SXM | 7 | 6 | 12 | 25 | 0.54 |
| Tota | l tou | ırnament | | | 204 | 337 | 496 | 1,037 | 1.92 |



Best Servers

| Rk | No | Name | Pos. | Team | Aces | Faults | Serve Hits | Total Attempts | Avg. by set |
|------|-------|---------------------------|------|------|------|--------|------------|-------------------|----------------|
| 1 | 2 | Florent Yahn | OH | DMA | 11 | 6 | 23 | 40 | 1.00 |
| | 10 | St Jean Tevin | MB | LCA | 7 | 9 | 29 | 45 | 1.00 |
| 3 | 4 | Samuel Calvin | OH | AGU | 10 | 6 | 34 | 50 | 0.77 |
| | 2 | Valies Riegmar | OP | SXM | 10 | 3 | 54 | 67 | 0.77 |
| 5 | 10 | Franklyn Ronaldo | OP | VIN | 5 | 4 | 17 | 26 | 0.71 |
| 6 | 7 | Woods Eron | MB | BER | 9 | 8 | 46 | 63 | 0.64 |
| | 2 | Hendrickson Nage | OH | SKN | 9 | 4 | 28 | 41 | 0.64 |
| 8 | 9 | James Jamarie | OH | ANT | 9 | 17 | 49 | 75 | 0.60 |
| 9 | 1 | Nelson Isaac | S | GRN | 7 | 9 | 26 | 42 | 0.58 |
| | 9 | Oxford Darron Christopher | MB | GRN | 7 | 7 | 37 | 51 | 0.58 |
| Tota | l tou | ırnament | • | | 209 | 350 | 1,770 | 2,329 | 1.97 |











P-5 Players ranking by skills All matches





📞 Best Diggers

| Rk | No | Name | Pos. | Team | Digs | Faults | Receptions | Total Attempts | Avg. by set |
|------|-------|-------------------|------|------|------|--------|------------|-------------------|----------------|
| 1 | 10 | St Jean Tevin | MB | LCA | 11 | 2 | 7 | 20 | 1.57 |
| 2 | 2 | Hamilton Michael | L | ANT | 22 | 11 | 22 | 55 | 1.47 |
| 3 | 5 | Gludd Shevon | L | GRN | 14 | 7 | 17 | 38 | 1.17 |
| 4 | 2 | Valies Riegmar | OP | SXM | 13 | 11 | 38 | 62 | 1.00 |
| 5 | 2 | Hendrickson Nage | OH | SKN | 13 | 12 | 22 | 47 | 0.93 |
| 6 | 11 | Southwell Kishaun | L | SKN | 11 | 35 | 41 | 87 | 0.79 |
| 7 | 4 | Joyce Sheldon | L | DMA | 8 | 14 | 14 | 36 | 0.73 |
| 8 | 10 | Hamilton Kyle | OH | BER | 10 | 15 | 17 | 42 | 0.71 |
| | 1 | Descartes Sheldon | OH | LCA | 5 | 5 | 14 | 24 | 0.71 |
| | 8 | Roberts Jevauny | L | LCA | 5 | 7 | 17 | 29 | 0.71 |
| Tota | l toı | urnament | | | 275 | 572 | 1,132 | 1,979 | 2.59 |



Best Setters

| Rk | No | Name | Pos. | Team | Running Sets | Faults | Still Sets | Total Attempts | Avg. by set |
|------|-------|--------------------|------|------|-----------------|--------|------------|-------------------|----------------|
| 1 | 4 | Jahmal Small | S | VIN | 41 | 2 | 99 | 142 | 5.86 |
| 2 | 9 | Matthew James | S | SKN | 68 | 10 | 142 | 220 | 4.86 |
| 3 | 13 | Sousa Brandon | S | BER | 61 | 7 | 205 | 273 | 4.36 |
| 4 | 11 | Joseph Olsen | S | ANT | 55 | 10 | 147 | 212 | 3.67 |
| 5 | 5 | Daley Shern | S | DMA | 40 | 6 | 89 | 135 | 3.64 |
| 6 | 7 | Cesar Coen | S | LCA | 22 | 4 | 103 | 129 | 3.14 |
| 7 | 12 | Richardson Rashime | S | AGU | 35 | 12 | 150 | 197 | 2.69 |
| 8 | 1 | Nelson Isaac | S | GRN | 32 | 5 | 157 | 194 | 2.67 |
| 9 | 11 | Ellis Xavern | S | SXM | 32 | 10 | 114 | 156 | 2.46 |
| 10 | 12 | James Ithoma | S | DMA | 10 | 6 | 82 | 98 | 0.91 |
| Tota | l tou | ırnament | | | 435 | 111 | 1,704 | 2,250 | 4.10 |



Best Receivers

Limit: 20.00%

| Rk | No | Name | Pos. | Team | Excellents | Faults | Serve Receptions | Total Attempts | Eff. % |
|------|------|--------------------|------|------|------------|--------|---------------------|-------------------|--------|
| 1 | 1 | Jad Martin | L | VIN | 24 | 2 | 15 | 41 | 53.66 |
| 2 | 12 | Ferdinand Anfernee | OP | LCA | 21 | 0 | 22 | 43 | 48.84 |
| 3 | 10 | Hamilton Kyle | OH | BER | 34 | 6 | 30 | 70 | 40.00 |
| 4 | 8 | Roberts Jevauny | L | LCA | 18 | 2 | 22 | 42 | 38.10 |
| 5 | 9 | James Jamarie | OH | ANT | 23 | 4 | 25 | 52 | 36.54 |
| 6 | 8 | Jeffers Leonardo | OH | SXM | 26 | 5 | 27 | 58 | 36.21 |
| 7 | 5 | Gludd Shevon | L | GRN | 29 | 5 | 34 | 68 | 35.29 |
| 8 | 2 | Hamilton Michael | L | ANT | 37 | 9 | 38 | 84 | 33.33 |
| 9 | 2 | Hendrickson Nage | OH | SKN | 22 | 3 | 38 | 63 | 30.16 |
| 10 | 4 | Richards Zendai | OH | SKN | 29 | 6 | 44 | 79 | 29.11 |
| Tota | l to | urnament | | • | 669 | 174 | 1,085 | 1,928 | 25.67 |











P-5 Players ranking by skills All matches







Best Liberos

| Rk | No | Name | Pos. | Team | Excellents | Faults | In Play | Total Attempts | Avg. by set |
|------|------|-------------------|------|------|------------|--------|---------|-------------------|----------------|
| 1 | 2 | Hamilton Michael | L | ANT | 59 | 20 | 60 | 139 | 3.93 |
| 2 | 1 | Jad Martin | L | VIN | 27 | 10 | 40 | 77 | 3.86 |
| 3 | 4 | Joyce Sheldon | L | DMA | 40 | 23 | 57 | 120 | 3.64 |
| 4 | 5 | Gludd Shevon | L | GRN | 43 | 12 | 51 | 106 | 3.58 |
| 5 | 8 | Roberts Jevauny | L | LCA | 23 | 9 | 39 | 71 | 3.29 |
| 6 | 11 | Southwell Kishaun | L | SKN | 37 | 43 | 86 | 166 | 2.64 |
| 7 | 13 | Jones Rakeem | L | AGU | 33 | 24 | 81 | 138 | 2.54 |
| 8 | 2 | Ferreira Tiago | L | BER | 34 | 40 | 95 | 169 | 2.43 |
| 9 | 9 | Servani Eckersly | L | SXM | 26 | 32 | 68 | 126 | 2.00 |
| 10 | 3 | Roberts Jake | L | BER | 2 | 3 | 1 | 6 | 0.14 |
| Tota | Ιtοι | ırnament | | • | 326 | 222 | 591 | 1,139 | 3.08 |











P-6 Teams ranking by skills







All matches



Best Scorers

| Rk | Team | | Attack | Block | Serve | Total |
|------|--------------|--------------------------|--------|-------|-------|-------|
| 1 | ANT Antigua | a & Barbuda | 142 | 39 | 28 | 209 |
| 2 | BER Bermu | da | 126 | 29 | 31 | 186 |
| 3 | GRN Grenad | da | 122 | 22 | 33 | 177 |
| 4 | SKN Saint k | Citts & Nevis | 107 | 19 | 29 | 155 |
| 5 | SXM Dutch | Saint Maarten | 105 | 24 | 25 | 154 |
| 6 | DMA Domin | ica | 94 | 23 | 18 | 135 |
| 7 | LCA Saint L | ucia | 81 | 18 | 16 | 115 |
| 8 | AGU Anguill | a | 64 | 20 | 18 | 102 |
| 9 | VIN Saint V | /incent & The Grenadines | 68 | 10 | 11 | 89 |
| Tota | I tournament | | 909 | 204 | 209 | 1,322 |



Best Attackers

Limit: 15.00%

| Rk | Team | | Attacks | Faults | Shots | Total Attempts | Succ. % |
|------|------------------|--------------------------------|---------|--------|-------|-------------------|------------|
| 1 | ANT | Antigua & Barbuda | 142 | 49 | 98 | 289 | 49.13 |
| 2 | GRN | Grenada | 122 | 63 | 99 | 284 | 42.96 |
| 3 | LCA | Saint Lucia | 81 | 35 | 78 | 194 | 41.75 |
| 4 | BER | Bermuda | 126 | 69 | 148 | 343 | 36.73 |
| 5 | DMA | Dominica | 94 | 58 | 116 | 268 | 35.07 |
| 6 | SKN | Saint Kitts & Nevis | 107 | 68 | 133 | 308 | 34.74 |
| 7 | VIN | Saint Vincent & The Grenadines | 68 | 38 | 101 | 207 | 32.85 |
| 8 | SXM | Dutch Saint Maarten | 105 | 58 | 176 | 339 | 30.97 |
| 9 | AGU | Anguilla | 64 | 76 | 131 | 271 | 23.62 |
| Tota | Total tournament | | 909 | 514 | 1,080 | 2,503 | 36.32 |



Best Blockers

| Rk | Team | | Kill Blocks | Faults | Rebounds | Total Attempts | Avg. by set |
|------|------------------|--------------------------------|----------------|--------|----------|-------------------|----------------|
| 1 | ANT | Antigua & Barbuda | 39 | 56 | 64 | 159 | 2.60 |
| 2 | LCA | Saint Lucia | 18 | 34 | 30 | 82 | 2.57 |
| 3 | DMA | Dominica | 23 | 38 | 51 | 112 | 2.09 |
| 4 | BER | Bermuda | 29 | 28 | 50 | 107 | 2.07 |
| 5 | SXM | Dutch Saint Maarten | 24 | 43 | 82 | 149 | 1.85 |
| 6 | GRN | Grenada | 22 | 26 | 46 | 94 | 1.83 |
| 7 | AGU | Anguilla | 20 | 50 | 57 | 127 | 1.54 |
| 8 | VIN | Saint Vincent & The Grenadines | 10 | 28 | 47 | 85 | 1.43 |
| 9 | SKN | Saint Kitts & Nevis | 19 | 34 | 69 | 122 | 1.36 |
| Tota | Total tournament | | 204 | 337 | 496 | 1,037 | 1.92 |





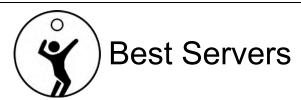






P-6 Teams ranking by skills All matches






| Rk | Team | | Aces | Faults | Serve Hits | Total Attempts | Avg. by set |
|------|------------------|--------------------------------|------|--------|------------|-------------------|----------------|
| 1 | GRN | Grenada | 33 | 51 | 193 | 277 | 2.75 |
| 2 | LCA | Saint Lucia | 16 | 20 | 141 | 177 | 2.29 |
| 3 | BER | Bermuda | 31 | 45 | 245 | 321 | 2.21 |
| 4 | SKN | Saint Kitts & Nevis | 29 | 50 | 197 | 276 | 2.07 |
| 5 | SXM | Dutch Saint Maarten | 25 | 32 | 227 | 284 | 1.92 |
| 6 | ANT | Antigua & Barbuda | 28 | 57 | 270 | 355 | 1.87 |
| 7 | DMA | Dominica | 18 | 34 | 185 | 237 | 1.64 |
| 8 | VIN | Saint Vincent & The Grenadines | 11 | 29 | 118 | 158 | 1.57 |
| 9 | AGU | Anguilla | 18 | 32 | 194 | 244 | 1.38 |
| Tota | Total tournament | | 209 | 350 | 1,770 | 2,329 | 1.97 |



| Rk | Team | | Digs | Faults | Receptions | Total Attempts | Avg. by set |
|------|------------------|--------------------------------|------|--------|------------|-------------------|----------------|
| 1 | LCA | Saint Lucia | 29 | 33 | 76 | 138 | 4.14 |
| 2 | ANT | Antigua & Barbuda | 48 | 61 | 95 | 204 | 3.20 |
| 3 | SKN | Saint Kitts & Nevis | 39 | 109 | 162 | 310 | 2.79 |
| 4 | SXM | Dutch Saint Maarten | 36 | 80 | 182 | 298 | 2.77 |
| 5 | GRN | Grenada | 32 | 48 | 111 | 191 | 2.67 |
| 6 | BER | Bermuda | 34 | 94 | 171 | 299 | 2.43 |
| 7 | AGU | Anguilla | 25 | 77 | 128 | 230 | 1.92 |
| 8 | DMA | Dominica | 21 | 50 | 118 | 189 | 1.91 |
| 9 | VIN | Saint Vincent & The Grenadines | 11 | 20 | 89 | 120 | 1.57 |
| Tota | Total tournament | | 275 | 572 | 1,132 | 1,979 | 2.59 |



| Rk | Team | | Running Sets | Faults | Still Sets | Total Attempts | Avg. by set |
|------|------------------|--------------------------------|-----------------|--------|------------|-------------------|----------------|
| 1 | VIN | Saint Vincent & The Grenadines | 45 | 2 | 127 | 174 | 6.43 |
| 2 | SKN | Saint Kitts & Nevis | 76 | 12 | 189 | 277 | 5.43 |
| 3 | DMA | Dominica | 52 | 19 | 193 | 264 | 4.73 |
| 4 | BER | Bermuda | 61 | 7 | 218 | 286 | 4.36 |
| 5 | ANT | Antigua & Barbuda | 65 | 15 | 186 | 266 | 4.33 |
| 6 | LCA | Saint Lucia | 24 | 6 | 148 | 178 | 3.43 |
| 7 | SXM | Dutch Saint Maarten | 42 | 17 | 246 | 305 | 3.23 |
| 8 | GRN | Grenada | 34 | 8 | 209 | 251 | 2.83 |
| 9 | AGU | Anguilla | 36 | 25 | 188 | 249 | 2.77 |
| Tota | Total tournament | | 435 | 111 | 1,704 | 2,250 | 4.10 |





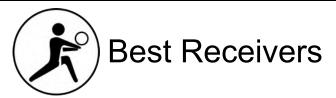






P-6 Teams ranking by skills All matches





Limit: 20.00%

| Rk | Team | | Excellents | Faults | Serve Receptions | Total Attempts | Eff. % |
|------|------------------|--------------------------------|------------|--------|---------------------|-------------------|--------|
| 1 | ANT | Antigua & Barbuda | 96 | 17 | 114 | 227 | 34.80 |
| 2 | LCA | Saint Lucia | 52 | 9 | 71 | 132 | 32.58 |
| 3 | GRN | Grenada | 78 | 15 | 112 | 205 | 30.73 |
| 4 | VIN | Saint Vincent & The Grenadines | 47 | 7 | 77 | 131 | 30.53 |
| 5 | BER | Bermuda | 91 | 23 | 130 | 244 | 27.87 |
| 6 | SKN | Saint Kitts & Nevis | 91 | 21 | 152 | 264 | 26.52 |
| 7 | SXM | Dutch Saint Maarten | 83 | 21 | 143 | 247 | 25.10 |
| 8 | DMA | Dominica | 70 | 32 | 118 | 220 | 17.27 |
| 9 | AGU | Anguilla | 61 | 29 | 168 | 258 | 12.40 |
| Tota | Total tournament | | 669 | 174 | 1,085 | 1,928 | 25.67 |



| Rk | Team | | Excellents | Faults | In Play | Total Attempts | Avg. by set |
|------|------------------|--------------------------------|------------|--------|---------|-------------------|----------------|
| 1 | ANT | Antigua & Barbuda | 59 | 20 | 60 | 139 | 3.93 |
| 2 | VIN | Saint Vincent & The Grenadines | 27 | 10 | 40 | 77 | 3.86 |
| 3 | DMA | Dominica | 40 | 23 | 57 | 120 | 3.64 |
| 4 | GRN | Grenada | 43 | 12 | 51 | 106 | 3.58 |
| 5 | LCA | Saint Lucia | 23 | 9 | 39 | 71 | 3.29 |
| 6 | SKN | Saint Kitts & Nevis | 39 | 49 | 99 | 187 | 2.79 |
| 7 | BER | Bermuda | 36 | 43 | 96 | 175 | 2.57 |
| 8 | AGU | Anguilla | 33 | 24 | 81 | 138 | 2.54 |
| 9 | SXM | Dutch Saint Maarten | 26 | 32 | 68 | 126 | 2.00 |
| Tota | Total tournament | | 326 | 222 | 591 | 1,139 | 3.08 |











St Lucia overcomes Dominica in straight sets



St. John's Antigua, July 8, 2022: St Lucia's 3-0 (25-21, 26-24, 25-23) triumph over Dominica in Pool B of the Eastern Caribbean Volleyball Association (ECVA) Senior Men's Championships at the YMCA Indoor Facility, ensured they stay top alongside St Maarten.

The match meant most for both, as St Lucia needed to keep their momentum after their nervy 3-2 win over St Vincent and the Grenadines, while Dominica had suffered losses to St Maarten 3-2 and was beaten 3-0 by St Vincent and the Grenadines.

But the St Lucians were clinical at crucial stages of the encounter, boxing out any hope of the Dominicans upstaging them.

St Lucia's Captain – Sheldon Descartes led from the front with 15 points, while Tevin St Jean added 12. For Dominica, Yahn Florent, who missed his team's previous match because of a hand injury, returned to lead his team's coring with 13 points. Keaun Reefe chipped with 12 points.

St Lucia also led in Serves 9-4 and Blocks, 10-7.

Reviewing his team's win, Descartes analysed: "This match, we were better prepared than when we played St Vincent and the Grenadines... We had some time to rest because we had an off day, this made us better mentally and physically prepared", Descartes stated with delight.

He noted though that they are not going to take their feet off the pedal, as they foresee greater challenges in the business end of the championships.

Dominica's Head Coach: Ericson LeBlanc believed that at one point of the match, they had the upper hand, but the players allowed it to slip.

"We were up to it to play St Lucia... We had some lapses and I don't know, we lost focus and anytime you lose focus versus teams like St Lucia, expect to be punished and in this match, St Lucia was hungrier than we for the win", LeBlanc assessed.

"In no way I am disappointed in my players... I believe in them... They are a bunch of young guys whom I plan to continue to groom", LeBlanc cited.

Match eleven pits St Kitts and Nevis against Anguilla, in another Pool A match up.









St Kitts and Nevis gets off the mark



St. John's Antigua, July 8, 2022: St Kitts and Nevis got off the mark with a 3-1(25-27, 25-16, 25-18, 25-11) win over Anguilla in Pool A of the Eastern Caribbean Volleyball Association (ECVA) Senior Men's Championships at the YMCA Indoor Facility.

Anguilla jumped out at the Kittians, to win the first set, but lost their way in the other three sets that followed.

Accounting for St Kitts and Nevis' scoring were Zendai Richards and Aziel Belle, who registered 22 and 21 points, respectively.

For Anguilla, the lead scorer was Captain Calvin Samuel, who recorded 13 points.

St Kitts and Nevis led on Blocks 5-4 and service aces, 7-5.

It was a win that was welcomed by St Kitts and Nevis' Head Coach- Richard Swan, who was delighted in the efforts on the court by his charges.

"I was excited to see our players knowing how to compete... We struggled and got frustrated a little bit in set one, but stayed composed in the other sets and at the same time gained greater confidence", Swan analysed.

Swan was also happy that the players were bettering their skills during the match.

"During the match, we got better, the players learnt as they went along and that is what I want to see... They learn and improve and do so rapidly", Swan advanced.

Likewise pleased with his team's efforts, was Anguilla's Head Coach- Jason Liburd.

"We were able to take a set and that was commendable and all along there was evident improvements among the players and that is what I am pleased for coming out to a competitive tournament like this", Liburd related.

He assessed that from the four matches played by Anguilla, it was all about "upward movement".

The next match features St Kitts and Nevis against Bermuda, also in Pool A.









Grenada makes it three from three in Pool A



St. John's Antigua, July 8, 2022: Grenada beat the previously undefeated Bermuda 3-0 (25-20, 25-22, 25-17) to remain perfect in Pool A of the Eastern Caribbean Volleyball Association (ECVA) Senior Men's Championships at the YMCA Indoor Facility.

Darron Oxford continued his rich vein of scoring form with 11 points for Grenada. For Bermuda, Tyler Hurdle scored 10 points.

Bermuda won the Blocks segment, 7-5, with Grenada trumping the serve aces, 9-7.

For Grenada's Head Coach- Raphael Braithwaite, it is seldom that his team is able to put together three wins on the trot.

"This is not normal for us to start that well, but I welcome it puts us basically in the semi-finals", Braithwaite remarked.

Whilst lauding the efforts of his players, Braithwaite that Bermuda brought the game to them, but they were able to respond in like manner.

Braithwaite is looking forward to his team's match up versus home team Antigua and Barbuda which he plans to use as a rehearsal for the semi- finals.

His opposite number- Robert Saraiva believe that the defeat was a "humble pie", taken them down from the ecstatic feelings from their two previous winning outings.

"It cannot all go well, but we have to keep our heads up and prepare for our next match against St Kitts and Nevis and hopefully we can get maximum points and bid strongly for s semi-final place", Saraiva commented.

St Lucia and St Maarten meet in the next match in Pool B.









St Lucia books semi-final berth in style



contributors for St Lucia.

St. John's Antigua, July 8, 2022: St Lucia registered a 3-1(25-20, 25-18, 28-30, 25-17) triumph over St Maarten to book the top place in Pool B of the Eastern Caribbean Volleyball Association (ECVA) Senior Men's Championships at the YMCA Indoor Facility.

St Lucia took one hour and 53 minutes to complete the win, thus ended the Pool flawless, trumping all three matches.

There were four players who were double figures

Sheldon Descartes scored 18 points; Tevin St Jean- 16, Anfernee Ferdinand- 13 and 10 came from Darnel Eudoxie.

Scoring the bulk of the points for St Maarten were Rajheem Meulens with 17 and 13 were scored by Riegmar Valies.

St Lucia's Head Coach- Terry Verdant, despite the margin of victory, was not satisfied with the various passages of play.

"We struggled a lot in the reception in the third set and although we were able to make amends in the fourth set, overall we have to improve in this area in our semi- final match", Verdant emphasised.

Clayton Holiday, Head Coach of St Maarten after the match stated: "We were unable to put it together in this the last preliminary match... We had a break in between the matches and that did not work for us ... We start again in the semi-finals and I believe the guys have what it takes

Holiday said he, his coaching staff and players are ready and raring for whosoever are their semi-final opponents.

Match number 14 features Bermuda and St Kitts and Nevis in Pool A.









Bermuda returns to winning ways



St. John's Antigua, July 8, 2022: Bermuda ensured that there were no more hiccups, as they pushed for a semi-final berth, by stopping St Kitts and Nevis 3-0 (25-21, 25-12, 25-14) in Pool A of the Eastern Caribbean Volleyball Association (ECVA) Senior Men's Championships at the YMCA Indoor Facility.

Bermuda thus ended the preliminary phase with a 3:1 win/loss ratio, while St Kitts and Nevis, with a game in hand, has one win and two losses.

The pair of Tyler Hurdle and Eron Woods, each registered 14 points for the Bermudans, while for St Kitts and Nevis, the topscorer was Aziel Belle, with 11 points.

Putting his team's efforts into perspective, Head Coach of Bermuda, Robert Saraiva, stated, "It was a slow start... We had to get the engine warm before start kicking off".

Saraiva accepted that at times, St Kitts and Nevis caused them a few anxious moments, but "give it away at some crucial moments".

Meanwhile, Kyle Hamilton, the Bermuda team's Captain remarked, "It is an incredible feeling... We started off a little bit slowly, but we told one another we can go forward and win this match with a 3-0...We want to get the medal round and that is what we are playing for".

In review of his team's efforts, Head Coach of St Kitts and Nevis- Richard Swan, apportioned defeat on the strengths of the Bermuda team, as well as his team's deficiencies.

"Bermuda was a solid team; They practically served us off the court and we never found a rhythm and struggled badly with our ball control and it was always trying to battle back". Swan summed up.

"We gave then easy opportunities to score and we did not keep the pressure on them", Swam added.

Despite the loss, Swan is hopeful for a better showing in their final match up against Antigua and Barbuda.

Match 15 features Grenada versus Antigua and Barbuda.









Antigua and Barbuda blanks Grenada 3-0



St. John's Antigua, July 8, 2022: Antigua and Barbuda inflicted a 3-0 (25-21, 25-18, 25-21) defeat on the high -flying Grenada in match 15 of the Eastern Caribbean Volleyball Association (ECVA) Senior Men's Championships at the YMCA Indoor Facility.

The decisive match in Pool A, saw the home team never allowing Grenada a foot hold in the match. Antigua and Barbuda, buoyed by home support pressed gas from the get go, and never looked back.

Led by the left -handed Adrian Constant, with 17 points and Jamarie James- 14 points, Antigua and

Barbuda, won an additional 11 points on Blocks.

For Grenada, Darron Oxford, came away with 15 points.

The win though set up Antigua and Barbuda's final match against St Kitts and Nevis, is critical to the two teams that will advance to the semi-finals from the Pool.

Head Coach of the Antigua and Barbuda team, Fitzroy Benjamin heaped praises on his charges for the execution of the game plan.

"The guys did well with proper execution of the game plan", Benjamin lauded.

Going into some technicalities, Benjamin informed, "We tried not to go into the centre line and hit the back court, but we had some difficulties in stopping their middle blocker".

On the downside, Benjamin lamented, "We have some serving errors which we must correct going forward".

But for Head Coach of Grenada- Raphael Braithwaite, the intensity of the championships, affected them.

"Not to make any excuses, but we had a very hard game against Bermuda and that took a toll on the players as the tiredness showed up in this match", Braithwaite explained.









On the other side, according to Braithwaite, "Antigua and Barbuda came out and had a very good game... I must say it is the best they have played in the championships so far and they caught us struggling to find consistency".

The final preliminary match features Antigua and Barbuda and St Kitts and Nevis.









Antigua and Barbuda confirm Pool A semi-final spot



St. John's Antigua, July 9, 2022: Antigua and Barbuda to close out the preliminary phase of the 2022 Eastern Caribbean Volleyball Association (ECVA) Senior Men's Championships, with a 3-1 (22-25, 25-11, 25-20, 25-11) trumping over St Kitts and Nevis at the YMCA Indoor Facility.

The win gave Antigua and Barbuda a semi-final berth from Pool A.

Grenada, Antigua and Barbuda and Bermuda, all finished with a 3:1 win/loss ratio, however, Antigua and Barbuda topped Pool A, with Grenada – second and Bermuda – third.

Antigua and Barbuda's Captain- Adrian Constant ensured there was no letting up, as he led from the from pouring in 23 points. He was assisted by Jamarie James, who had 11 points.

For St Kitts and Nevis, Nage Hendrickson contributed 12 points.

Reacting to his team's win Constant said in a post -match interview: "We have achieved what we had set out to do and that was to reach the semi- finals and getting to the semi- finals, means that you are one of the good teams".

Constant said that his team is mentally prepared for the semi-final challenge.

Meanwhile, Rosemarie Simon, Antigua and Barbuda's Assistant Coach, said that her team came with one mission to dominate St Kitts and Nevis, hoping to win 3-0.

According to Simon: "The guys got a little flustered, but pulled ourselves together and win the game and into the semi-finals".

Simon underscored that the players generally rise to the big occasions and she foresees no exception in the semi-finals.

Antigua and Barbuda will play second place in Pool B, St Maarten, while Pool B winner- St Lucia takes on Grenada, in the semi- final match ups.

In the case of St Kitts and Nevis, who ended Pool A with a solitary win and three losses, their Captain- James Matthew commended his players for their output.









"I am impressed with the guys because it is a young and inexperienced team, and we are prepared to develop the talents we possess and come stronger next time", Matthew commented.

The next match is the championships, is the play off fixture for the seventh and eighth places, featuring St Kitts and Nevis and Dominica. St Kitts and Nevis ended fourth in Pool A, likewise Dominica in Pool B.





